


# **FCR100**

Intelligent Stepper Motor Rotation Stages





# 

# User's Manual

# Warranty

Newport Corporation warrants this product to be free from defects in material and workmanship for a period of 1 year from the date of shipment. If found to be defective during the warranty period, the product will either be repaired or replaced at Newport's discretion.

To exercise this warranty, write or call your local Newport representative, or contact Newport headquarters in Irvine, California. You will be given prompt assistance and return instructions. Send the instrument, transportation prepaid, to the indicated service facility. Repairs will be made and the instrument returned, transportation prepaid. Repaired products are warranted for the balance of the original warranty period, or at least 90 days.

#### **Limitation of Warranty**

This warranty does not apply to defects resulting from modification or misuse of any product or part.

#### CAUTION

Warranty does not apply to damages resulting from:

- Incorrect usage:
  - Driven load greater than maximum specified load.
  - Stage speed higher than specified.
  - Improper grounding.
    - ¬ Connectors must be properly secured.
    - ¬ When the load on the stage represents an electrical risk, it must be connected to ground.
  - Excessive or improper cantilever loads.
- Modification of the stage or any part thereof.

This warranty is in lieu of all other warranties, expressed or implied, including any implied warranty of merchantability or fitness for a particular use. Newport Corporation shall not be liable for any indirect, special, or consequential damages.

©2018 by Newport Corporation, Irvine, CA. All rights reserved.

Original instructions.

No part of this document may be reproduced or copied without the prior written approval of Newport Corporation. This document is provided for information only, and product specifications are subject to change without notice. Any change will be reflected in future publishings.

# **A** CAUTION

Please return equipment in the original (or equivalent) packing.

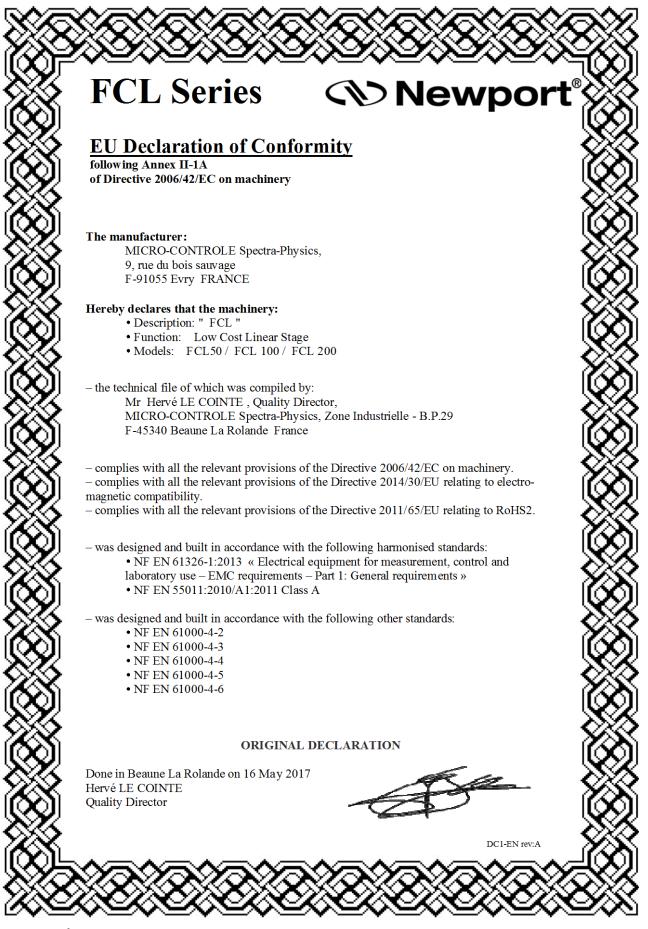
Newport will not be responsible for damage incurred from inadequate packaging if the original packaging is not used.

# **Table of Contents**

|                              | Warranty                                    | <u>i</u>    |
|------------------------------|---|-------------|
| EC Declaration of Conformity |   |             |
|                              |   |             |
|                              | Warnings                                    | <u>vi</u> i |
|                              | Cautions                                    | <u>viii</u> |
| <b>1.0</b> I                 | ntroduction                                 | 1           |
| 2.0 S                        | ystem Overview                              | 2           |
| 2.1                          | General Description                         | 2           |
| 2                            | .1.1 Package Contents                       | 2           |
| 2                            | .1.2 Controller Specifications              | 3           |
| 2                            | .1.3 Design Details                         | 3           |
| 2                            | .1.4 Dimensions                             | 4           |
| 2                            | .1.5 Weight                                 | 4           |
| 2                            | .1.6 Assemblies                             | 5           |
| 2                            | .1.7 FC-PS40 Power Supply                   | 6           |
| 2                            | .1.8 USB-RS422-1.8 USB Adapter              | 6           |
| 2                            | .1.9 FC-CB1 Daisy Chain Communication Cable | 6           |
| 2                            | .1.10 EQ120 Bracket                         | 7           |
| 2.2                          | Characteristics                             | 8           |
| 2                            | .2.1 Definitions                            | 8           |
| 2                            | .2.2 Mechanical Specifications              | 9           |
| 2                            | .2.3 Load Characteristics and Stiffness     | 9           |
| 2.3                          | System Environmental Specifications         | 9           |
| 2.4                          | Connector Identification                    | 10          |
| 2.5                          | Communication Settings                      | 11          |
| <b>3.0</b> C                 | Getting Started                             | 12          |
| 3.1                          | Mounting and Initial Setup                  | 12          |
| 3.2                          | Connection                                  | 12          |
| 3.3                          | Initialization and Homing                   | 14          |
| 3.4                          | Daisy-Chaining                              | 15          |
| 3.5                          | Multi Stage Configuration                   | 16          |
| 4.0 P                        | rogramming                                  | 17          |
| 4.1                          | State Diagram                               | 17          |
|                              |   | 19          |

| 4.3    | Command Execution Time                           | 19 |
|--------|--|----|
| 4.4    | Command Set                                      |    |
|        | AC — Set/Get acceleration                        |    |
|        | BA — Set/Get backlash compensation               | 23 |
|        | BH — Set/Get hysteresis compensation             | 24 |
|        | FR — Set/Get stepper motor configuration         |    |
|        | HT — Set/Get HOME search type                    |    |
|        | ID — Set/Get stage identifier                    | 27 |
|        | JR — Set/Get jerk time                           |    |
|        | MM — Enter/Leave DISABLE state                   |    |
|        | OH — Set/Get HOME search velocity                |    |
|        | OR — Execute HOME search                         |    |
|        | OT — Set/Get HOME search time-out                |    |
|        | PA — Move absolute                               |    |
|        | PR — Move relative                               |    |
|        | PT — Get motion time for a relative move         |    |
|        | PW — Enter/Leave CONFIGURATION state             |    |
|        | RS — Reset controller                            |    |
|        | RS## — Reset controller's address                |    |
|        | SA — Set/Get controller's RS422 address          |    |
|        | SE — Configure/Execute simultaneous started move | 40 |
|        | SL — Set/Get negative software limit             | 41 |
|        | SR — Set/Get positive software limit             |    |
|        | ST — Stop motion                                 | 43 |
|        | TB — Get command error string                    | 44 |
|        | TE — Get last command error                      | 45 |
|        | TH — Get set-point position                      | 46 |
|        | TP — Get current position                        | 47 |
|        | TS — Get positioner error and controller state   |    |
|        | VA — Set/Get velocity                            |    |
|        | VE — Get controller revision information         |    |
|        | ZT — Get all configuration parameters            |    |
| 5.0 N  | Iaintenance                                      |    |
| 5.1    | Maintenance                                      | 53 |
| 5.2    | Repair   | 53 |
| 5.3    | Troubleshooting                                  |    |
| Servic | e Form   |    |

# **EC Declaration of Conformity**



# **Definitions and Symbols**

The following terms and symbols are used in this documentation and also appear on the product where safety-related issues occur.

#### **General Warning or Caution**



The exclamation symbol may appear in warning and caution tables in this document. This symbol designates an area where personal injury or damage to the equipment is possible.

The following are definitions of the Warnings, Cautions and Notes that may be used in this manual to call attention to important information regarding personal safety, safety and preservation of the equipment, or important tips.



#### WARNING

Warning indicates a potentially dangerous situation which can result in bodily harm or death.



#### CAUTION

Caution indicates a potentially hazardous situation which can result in damage to product or equipment.

#### NOTE

Note indicates additional information that must be considered by the user or operator.

**European Union CE Mark** 

# CE

The presence of the CE Mark on Newport Corporation equipment means that it has been designed, tested and certified as complying with all applicable European Union (CE) regulations and recommendations.

Warnings and Cautions



ATTENTION

This stage is a Class A device. In a residential environment, this device can cause electromagnetic interference. In this case, suitable measures must be taken by the user.

# Warnings



#### WARNING

The rotation of objects of all types carries potential risks for operators. Ensure the protection of operators by prohibiting access to the dangerous area and by informing the personnel of the potential risks involved.

#### WARNING

Do not use this stage when its motor is emitting smoke or is unusually hot to the touch or is emitting any unusual odor or noise or is in any other abnormal state.

Stop using the stage immediately, switch off the motor power by disconnecting the power supply.

After checking that smoke is no longer being emitted contact your Newport service facility and request repairs. Never attempt to repair the stage yourself as this can be dangerous.

#### WARNING

Make sure that this stage is not exposed to moisture and that liquid does not get into the stage.

Nevertheless, if any liquid has entered the stage, switch off the motor power by disconnecting the power supply.



Contact your Newport service facility and request repairs.

#### WARNING

Do not insert or drop objects into this stage, this may cause an electric shock, or lock the drive.

Do not use this stage if any foreign objects have entered the stage. Switch off the motor power by disconnecting the power supply.

Contact your Newport service facility for repairs.

#### WARNING

Do not place this stage in unstable locations such as on a wobbly table or sloping surface, where it may fall or tip over and cause injury.

If this stage has been dropped or the case has been damaged, switch off the motor power by disconnecting the power supply.

Contact your Newport service facility and request repairs.

#### WARNING

Do not attempt to modify this stage; this may cause an electric shock or downgrade its performance.

#### WARNING

Do not exceed the usable depth indicated for the mounting holes (see section "Dimensions"). Longer screws can damage the mechanics or cause a short-circuit.

# Cautions

#### CAUTION

Do not place this stage in a hostile environment such as X-Rays, hard UV,... or in any vacuum environment.

#### CAUTION

Do not place this stage in a location affected by dust, oil fumes, steam or high humidity. This may cause an electric shock.

#### CAUTION

Do not leave this stage in places subject to extremely high temperatures or low temperatures. This may cause an electric shock.

- Operating temperature: +10 to +35 °C.
- Storage temperature: -10 to +40 °C (in its original packaging).



#### CAUTION

Do not move this stage if its motor power is on.

Make sure that cables are disconnected before moving the stage. Failure to do so may damage the cable and cause an electrical shock.

#### CAUTION

Be careful that the stage is not bumped when it is being carried. This may cause it to malfunction.

### CAUTION

When handling this stage, always unplug the equipment from the power source for safety.

#### CAUTION

Contact your Newport service facility to request cleaning and specification control every year.



# Intelligent Stepper Motor Rotation Stages FCR100

# **1.0** Introduction

This manual provides operating instructions for the FCR100 intelligent stepper motor rotation stage that you have purchased.

The FCR100 is a precision rotation stage with an integrated stepper motor/controller. The stage can be easily controlled from a PC, using a downloadable graphical user interface (GUI). Communication with the FCR100 is achieved via an RS-422 serial link. A USB to RS422 adaptor can be used (requires Windows<sup>TM</sup> XP or Windows<sup>TM</sup> 7 operating system). While the GUI enables basic motion, advanced application programs can be developed via an ASCII command interface and a set of two letter mnemonic commands.



FCR100 rotation stage.

# 2.0 System Overview

## 2.1 General Description

The FCR100 is a compact, value-engineered rotation stage with integrated stepper motor and controller. By integrating the electronics into the stepper motor housing, the Newport iPP intelligent stepper motor simplifies the setup greatly, eliminating the need for separate controller, driver box or motor cables. Building on the robust construction of crossed roller bearing and worm screw, the FCR100 provides high motion sensitivity and position accuracy. With the stepper motor directly attached to the worm screw, position is attained by the number of commanded steps or micro-steps without encoder feedback. Up to 4 FC series units can be daisy-chained and controlled by a single GUI, via USB (USB-RS422-1.8) and direct RS-422 (daisy chaining cable FC-CB1).


### 2.1.1 Package Contents

- FCR100
- Stage test report

The following parts are to be ordered seperately

- FC-PS40 FC Stage Power Supply (Cable Length: 1.75 m)
- USB-RS422-1.8 USB Adapter (Cable Length: 1.8 m)
  - FC-CB1 Daisy Chain Communication Cable (Cable Length: 1 m)

Intelligent Stepper Motor Rotation Stage

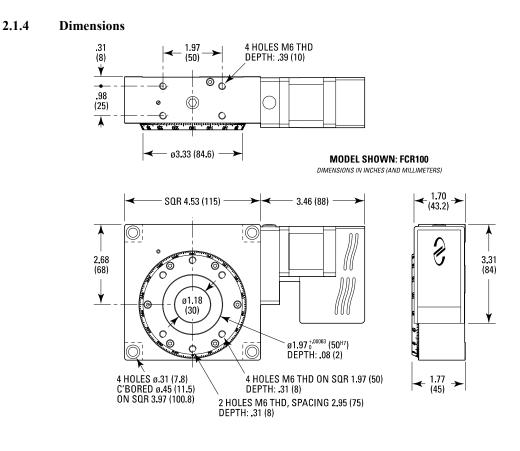


| •                        |   |  |  |
|--------------------------|---|--|--|
| General description      | Single Axis Intelligent Stepper Motor   |  |  |
| Control capability       | Stepper motors, open loop   |  |  |
| Output power             | 24 VDC peak, 2.5 A peak PWM amplifier   |  |  |
| Control loop             | <ul> <li>PI control of motor phase current with programmable<br/>idle state</li> <li>2 kHz servo rate</li> <li>Backlash compensation</li> </ul>           |  |  |
| Motion                   | Point-to-point motion with S-gamma profile and jerk time control.   |  |  |
| Computer interface       | USB +5 V (USB): $< 0.5$ A , Windows Compatible  |  |  |
| Programming              | <ul> <li>40+ intuitive, 2-letter ASCII commands</li> <li>Command set includes software limits, user units, synchronized motion start, stop all</li> </ul> |  |  |
| Communication rate       | 115 200 baud (serial link over USB)   |  |  |
| Internal safety features | End of range checks, power limit checks, watchdog timer   |  |  |
| Consumption              | +24 V (FC-PS40): < 1.67 A   |  |  |
| 1                        |   |  |  |

### 2.1.2 Controller Specifications

### 2.1.3 Design Details

| Base Material     | Aluminum   |  |
|-------------------|--|--|
| Motor             | Integrated iPP 2-phase step motor and controller/driver    |  |
| Drive Mechanism   | Ground worm gear   |  |
| Worm gear ratio   | 1:200  |  |
| Bearing           | Crossed roller bearings                                    |  |
| Limit Switches    | None   |  |
| Origin            | Optical  |  |
| Communication     | RS422, USB   |  |
| Manual Adjustment | Via 2 mm Allen wrench imprint at the end of the worm screw |  |
| Cable             | Cables and power supply sold separately                    |  |



2.1.5 Weight

|        | Weight [lb (kg)] |
|--------|------------------|
| FCR100 | 5.0 (2.25)       |

#### 2.1.6 Assemblies

Below are a few assembly examples with FC linear and rotation stages. The FC series mounting interfaces use common hole patterns, eliminating the need for adapter plates. Call for compatibility with other Newport stages.



FCL200 and FCR100 rotation stage.




2 FCL stages in XY configuration and one FCR100 rotation stage.



2 FCL stages in XZ configuration with an EQ120 bracket.

### 2.1.7 FC-PS40 Power Supply




### 2.1.8 USB-RS422-1.8 USB Adapter



Cable Length

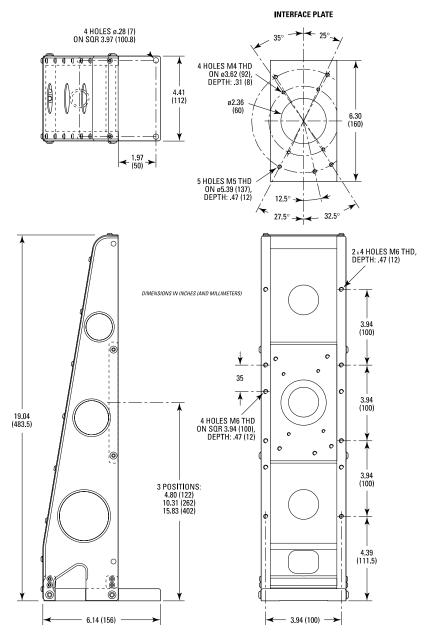
1.8 m

2.1.9 FC-CB1 Daisy Chain Communication Cable



#### 2.1.10 EQ120 Bracket





### 2.2 Characteristics

#### 2.2.1 Definitions

Specifications of our products are established in reference to ISO 230 standard part II "Determination of accuracy and repeatability of positioning numerically controlled axes".

This standard gives the definition of position uncertainty which depends on the 3 following parameters:

#### (Absolute) Accuracy

Difference between ideal position and real position.

#### **On-Axis Accuracy**

Difference between ideal position and real position after the compensation of linear errors.

Linear errors include: cosine errors, inaccuracy of screw or linear scale pitch, angular deviation at the measuring point (Abbe error) and thermal expansion effects. All Newport motion electronics can compensate for linear errors.

The relation between absolute accuracy and on-axis accuracy is as follows:

Absolute Accuracy = On-Axis Accuracy + Correction Factor x Travel

#### Repeatability

Ability of a system to achieve a commanded position over many attempts.

#### **Reversal Value (Hysteresis)**

Difference between actual position values obtained for a given target position when approached from opposite directions.

#### Minimum Incremental Motion (MIM or Sensitivity)

The smallest increment of motion a device is capable of delivering consistently and reliably.

#### Resolution

The smallest increment that a motion device can theoretically move and/or detect. Resolution is not achievable, whereas MIM, is the real output of a motion system.

#### Eccentricity

Displacement of the geometric center of a rotation stage from the rotation axis in the plane defined by bearings.

#### Wobble

Tilt of rotation axis during rotation of a stage, measured on a reference surface.

The testing of on-axis accuracy, repeatability, and reversal error are made systematically with test equipment in a controlled room  $(20 \pm 1 \text{ °C})$ .

The test consists of 4 cycles in each direction, with 21 data points over the travel resulting in a total 164 data points.

#### **Guaranteed Specifications**

Guaranteed maximum performance values are verified per Newport's A167 metrology test procedure. For more information, please consult the metrology tutorial section in the Newport catalog or at www.newport.com.

#### 2.2.2 Mechanical Specifications

| Travel Range (°)  | 360 continuous                |
|---|-------------------------------|
| Minimum Incremental Motion (°)                              | 0.00025                       |
| Uni-directional Repeatability (°)                           | $0.002 \text{ or } \pm 0.001$ |
| Bi-directional Repeatability, Guaranteed <sup>(1)</sup> (°) | 0.012 or ±0.006               |
| Absolute Accuracy, Guaranteed <sup>(1)</sup> (°)            | 0.04 or ±0.02                 |
| Maximum Speed (°/s)   | 20                            |
| Wobble, Guaranteed <sup>(1)</sup> (µrad)                    | 50 or ±25                     |
| Eccentricity, Guaranteed <sup>(1)</sup> (µm)                | 6 or ±3                       |
| MTBF (h)  | 20,000                        |

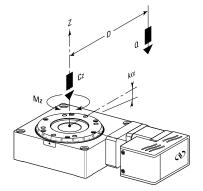
1) Shown are peak to peak, guaranteed specifications or  $\pm$  half the value as sometimes shown. The typical specifications are about 2X better than the guaranteed values.



#### WARNING

To achieve the garanteed specifications stated, stages must be fixed to a plane surface with a flatness of 5  $\mu m$  or better.

#### 2.2.3 Load Characteristics and Stiffness

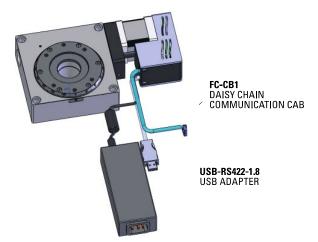


| Cz, Normal center load capacity on bearings | 300 N                  |
|---|------------------------|
| kα, Transversal compliance                  | 12 µrad/Nm             |
| Mz, Maximum torque                          | 0.5 Nm                 |
| Jz, Maximum inertia                         | 0.1 kg.m <sup>2</sup>  |
| Q, Off-center load                          | $Q \leq Cz/(1 + D/30)$ |
| D, Cantilever distance in mm                |                        |

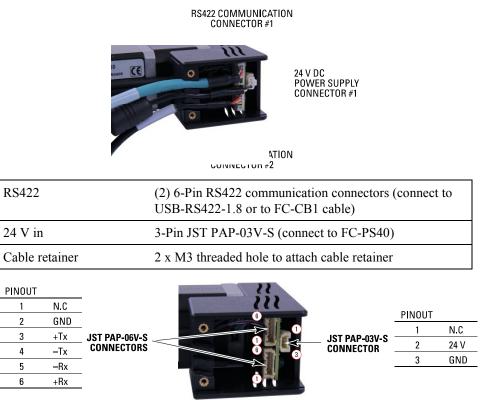
### 2.3 System Environmental Specifications

| Operating temperature | 5 °C to 40 °C                                |  |
|-----------------------|--|--|
| Operating humidity    | 20% to 85% relative humidity, non-condensing |  |
| Location              | Indoor use only                              |  |

### 2.4 Connector Identification



Each FC series stage includes two RS422 communication connectors and a 24 V DC input connector. RS422 connector is connected to either PC (with USB-RS422-1.8 cable) or to RS422 connector of another FC series stage (by FC-CB1). Two RS422 connectors are interchangeable: either of the two connectors can be used for PC connection or the input/output for daisy-chaining connection.



#### **Communication Settings** 2.5

Communication parameters are preset in the FC series controller and do not require any configuration:


| Bits per second        | 115 200                       |
|------------------------|-------------------------------|
| Data bits              | 8                             |
| Parity                 | None                          |
| Stop bits              | 1                             |
| Flow control           | None                          |
| End of line terminator | C <sub>R</sub> L <sub>F</sub> |

Communication standard: RS-422 4-wire full duplex without handshaking.
120 Ω termination resistor on receiver channel.

# **3.0 Getting Started**

### 3.1 Mounting and Initial Setup

To achieve the guaranteed specifications, stages must be fixed on a plane surface with a flatness of 5  $\mu\text{m}.$ 





#### WARNING

The FC series, via threaded hole (M4), must be grounded to avoid electrical disturbances generated by ground loops.

### 3.2 Connection



### WARNING Do not connect or disconnect cables to FC series stage while power is applied.

Follow the steps described below for the cable connections:

Remove the cover from integrated motor/controller housing by loosening the two screws.



Refer to the Chapter 2.1 and Chapter 2.4 for the description of cables and connectors.

Make proper connections to RS422 connector and 24 VDC power connector, using the USB-RS422-1.8 USB adapter and the FC-PS40 cable respectively.

The second RS422 connector is used only for daisy-chaining.



Connect the USB-RS422-1.8 USB to a PC first. Then, connect the FC-PS40 power supply to an electrical outlet.



## WARNING

The Power supply cable must remain fully disconnected from electrical outlet when you plug the USB-RS422-1.8 USB adaptor cable to the PC.

When completed, assemble the cover back into integrated motor/controller housing.

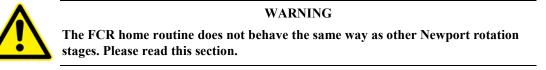


To start using the FCR100, refer to the FC series controller GUI manual.

### 3.3 Initialization and Homing

In the Initialization and Configuration area, the first button "Initialize" executes homing and changes the controller state from "Not Referenced" to "Ready". Once it is in the "Ready" state, the "Disable" or "Enable" buttons change the controller state to "Disabled" or "Ready".

| ≪ COM25   |
|---|
| 1: FCR100   |
| Configuration Main Parameters Address Diagnostics About |
| Initialization and Configuration                        |
| Initialize Save Pos.                                    |
| Current Position  |
| -180.000  |
| Incremental Motion / PR-Move Relative                   |
| #1 4  |
| Cyclic Motion Target Motion / PA                        |
| Cycle Current cycle #1 #2                               |
| Dwell 0 msec 🖸 Go to Go to                              |
| Motion Configuration Values                             |
| Velocity : 20.00 Minimum end of run : -180.00 Set       |
| Acceleration : 160.00 Maximum end of run : 180.00       |
|   |
| Rename Go to  |
| 1) FC family controller 1.1.0                           |
| CL  |
| EA  |
| R   |
| Initialized   |
|   |



For the different controller states, refer to section 1.3 of the FC Controller GUI Manual. For further details of the Main tab of the GUI, refer to section 3.2 of the FC Controller GUI Manual.

Due to the unique design of the FCR100, the home process is not the same based on the last position before the homing routine.

- When the last position prior to homing is between -23° and +180°, the stage will move directly towards the origin. For example, at -22°, the stage will home in the positive direction (CW) straight to 0°. If the stage is at 125°, the stage will home in the negative direction (CCW) straight to 0°. In both cases, the stage will not cross the negative software limit.
- However, when the last position prior to homing is anywhere from -180° to -23°, homing will move in the negative direction (CCW) and it will cross the negative software limit, until it reaches the origin at 0°. Note: the actual range might be slightly different from [-180; -23] due to the mounting tolerance of origin switch.



#### WARNING

In cases where interference or collision is an issue beyond the -23° software limit, make sure that the last position of the FCR100 stage before homing is between -23° and +180°.


### 3.4 Daisy-Chaining

Up to **4 FC series controllers** can be networked through the internal RS422 communications link. Before daisy-chaining, the controller address of each stage must be set separately via the USB and the GUI. The FC controller that will be directly connected to the PC must have its controller address set to 1 and all subsequent stages must have a different controller address set between 2 and 4. Refer to the GUI manual or command interface manual for instructions to change the controller address.



Once the controller address of each stage is set, unplug all the power cables and disconnect the USB cable from all the stages except for the FC controller that has its address set to 1. Use the daisy chain cables to connect each controller. For stages #2 thru 4, it does not matter whether you use the upper or lower RS422 connector to daisy chain.

- Only the FC controller with address 1 should be connected to the PC
- All other FC controllers must be daisy-chained.




ter

• Each stage from the chain must have a different address from 1 to 4 (default is 1).

#### NOTE

Another mutli-axis option is to run multiple GUI's, each with an FCR100 or daisychained FCR100's.

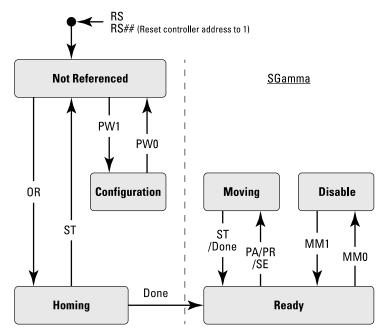


• Address #1 (default) for all stages

# 4.0 Programming

### 4.1 State Diagram

For a safe and consistent operation, the FC series stage uses 6 different operational states: Not referenced, Configuration, Homing, Ready, Disable and Moving. In each state, only specific commands are accepted by the FC series stage. Therefore, it is important to understand the state diagram below and to know which commands and actions cause transitions between the different states. Also see section 4.4 for command/state information:



#### Actions in each state when End of Runs is encountered

| NOT REFERENCED: | No action.   |  |  |
|-----------------|--|--|--|
| CONFIGURATION:  | No action.   |  |  |
| HOMING:         | Only check at end of HOMING and then change to NOT REFERENCED state. |  |  |
| MOVING:         | Abort motion and then changes to NOT REFERENCED state.               |  |  |
| READY:          | Changes to NOT REFERENCED state.                                     |  |  |
| DISABLE:        | Changes to NOT REFERENCED state.                                     |  |  |
|                 |  |  |  |

After connecting the FC series stage to a power source, the stage is in the NOT REFERENCED state and must be initialized first. When initialization is successful, the controller goes to the NOT REFERENCED state. From the NOT REFERENCED state, the controller can go to the CONFIGURATION state with the PW1 command. In the CONFIGURATION state, the FC series stage allows changing stage and motor configuration parameters. The PW0 command saves all changes to the controller's memory and returns the controller back to the NOT REFERENCED state.

In the READY state, the motor is energized and ready to move. During a move execution (PA/PR), the controller is in the MOVING state and goes automatically back to the READY state when the move is completed. When errors are generated in the READY state, it changes the controller to the NOT REFERENCED state.

In the DISABLE state, the motor is not energized and move commands cannot be accepted. To go from the READY state to the DISABLE state and vice versa, use the MM command.

To go from the READY state or the DISABLE state back to the NOT REFERENCED state, for instance to make further parameter changes in the CONFIGURATION state, you must reset the controller with the RS command.




### CAUTION

Changing stage and motor configuration parameters in the CONFIGURATION state is recommended only for knowledgeable person who understands the effect of the changes. See PW command for details.

#### 4.2 Command Syntax

The FC series is a command-driven controller. The general format of a command is a two-letter ASCII word preceded and followed by parameters specific to the command:

#### **Command format**



nn — Controller address, or

nothing if the issued command addresses all controllers.

AA — Command name.

xx — Parameter value, or

"?" to query the current value, or

nothing if the command takes no parameter.

Both upper and lower case characters are accepted. Depending on the command, it can have an optional or required prefix (nn) for the controller address and/or a suffix (xx) value, a "?" or no suffix at all.

#### **Blank spaces**

Blanks are allowed and ignored in any position, including inside a numerical value, unless enclosed within quotes. The following two commands are equivalent, but the first example might be confusing:

2P A1.43 6

2PA1.436

#### **Decimal separator**

A dot (".") must be used as decimal separator for all numerical values.

#### **Command terminator**

Commands are executed as either of the command terminator  $C_R$  or  $L_F$  (carriage-return, ASCII 13 or line-feed, ASCII 10) is received. The controller will analyze the received string. If the command is valid and its parameters are in the specified range, it will be executed. Otherwise it will memorize an error.

After the command parameters are identified, all remaining characters in the input string until the first command terminator, if any, will be ignored. Commands from the PC to the FC series may still be concatenated in a single string, but each command must be separated from the next one by a carriage-return or a line-feed.

In case any error occurs, the reported error will be recorded and can be checked using the TE command. Please refer to the command set in section 4.4 for details.

### 4.3 Command Execution Time

The FC series controller interprets commands continuously as they are received. The typical execution time for a "tell position command" (nTP?) is about 10 ms. Here, command execution time means the between sending a command and receiving an answer.

It is important to note that a move command, that may lasts for several seconds, will not suspend the controller from further command execution. So for an efficient process flow with many move commands it is recommended to use the PT command (get time for a relative move), and to query the controller status (TS command) or the current position (TP command) before any further motion command is sent.

#### 4.4 Command Set

This section describes the supported two-letter ASCII commands used to configure and operate the FC series. The general command format is:

#### **Command format**



nn — Optional or required controller address.

AA — Command name.

xx — Optional or required value or "?" to query current value.

Most commands can be used to set a value (in that case the command name is followed by the value, represented here as "**xx**") or to query the current value (in that case the command name is followed by a "?"). When querying a value, the controller responds with the command it received followed by the queried value.

Examples:

**1VA10** sets the velocity of the controller #1 to 10 units/second (and sends nothing back).

**1VA?** sends back the reply "1VA10", which means: "controller #1's velocity is 10 units/second".

Not every command can be executed in all states of the FC series and some commands have different meaning in different states. It is therefore important to understand the state diagram of the controller, see section 4.1.

|      | Not Ref. | Config. | Disable | Ready | Motion | Description                                 |
|------|----------|---------|---------|-------|--------|---|
| AC   | _        | 0       |         |       | _      | Set/Get acceleration                        |
| BA   | _        | 0       | _       | _     | _      | Set/Get backlash compensation               |
| BH   | _        | 0       | _       | _     | _      | Set/Get hysteresis compensation             |
| FR   | _        | 0       | _       | _     | _      | Set/Get stepper motor configuration         |
| HT   | _        | 0       | _       | _     | -      | Set/Get HOME search type                    |
| ID   | _        | 0       |         |       | _      | Set/Get stage identifier                    |
| JR   | _        | 0       |         |       | -      | Set/Get jerk time                           |
| MM   | _        | -       | •       | •     | -      | Enter/Leave DISABLE state                   |
| OH   | _        | 0       | _       | _     | _      | Set/Get HOME search velocity                |
| OR   | •        | —       | —       | —     | —      | Execute HOME search                         |
| OT   | _        | 0       | _       | _     | _      | Set/Get HOME search time-out                |
| PA   | _        | _       | _       | ٠     | _      | Move absolute                               |
| PR   | _        | _       | _       | •     | _      | Move relative                               |
| РТ   | _        | _       | •       | ٠     | •      | Get estimated duration of a relative move   |
| PW   | •        | •       | _       | _     | _      | Enter/Leave CONFIGURATION state             |
| RS   | •        | •       | •       | ٠     | •      | Reset controller                            |
| RS## | ¥ ●      | •       | •       | •     | •      | Reset controller's address to 1             |
| SA   | _        | 0       | _       | _     | _      | Set/Get controller's RS-485 address         |
| SE   | _        | -       | —       | •     | -      | Configure/Execute simultaneous started move |
| SL   | _        | 0       |         |       | _      | Set/Get negative software limit             |
| SR   | _        | 0       |         |       | _      | Set/Get positive software limit             |
| ST   |          |         | -       | -     | •      | Stop motion                                 |
| TB   | •        | •       | •       | •     | •      | Get command error string                    |
| TE   | •        | •       | •       | •     | •      | Get last command error                      |
| TH   | •        | •       | •       | ٠     | •      | Get set–point position                      |
| TP   | •        | ٠       | •       | ٠     | •      | Get current position                        |
| TS   | •        | ٠       | •       | ٠     | •      | Get positioner error and controller state   |
| VA   | _        | 0       |         |       | -      | Set/Get velocity                            |
| VE   | •        | •       | •       | •     | •      | Get controller revision information         |
| ZT   | •        | •       | •       | •     | •      | Get all axis parameters                     |

Not Ref. Corresponds to the NOT REFERENCED state (for details see state diagram, section 4.1).

**Config.** Corresponds to the CONFIGURATION state.

- **Disable** Corresponds to the DISABLE state.
- **Ready** Corresponds to the READY state.
- Motion Corresponds to the HOMING and MOVING states.
- O Changes configuration parameters. Those changes will be stored in the controller's memory with the PW1 command and remain available after switching off the controller.
- Changes working parameters only. Those changes will get lost when switching off the controller.
- Accepted command.
- Command is forbidden in this state (will memorize an error).
- **Grey line** Command passed without preceding controller number applies to all controllers (e.g. MM0 disables all controllers).

# AC — Set/Get acceleration

| Usage         | Not Ref.   | Config.  | Disable  | Ready          | Motion                 |      |  |  |  |
|---------------|--|--|--|----------------|------------------------|------|--|--|--|
|               | _  | 0  |  |                | _                      |      |  |  |  |
| Syntax        | <b>xxACnn</b> or <b>xx</b> A   | AC?  |  |                |                        |      |  |  |  |
| Parameters    |  |  |  |                |                        |      |  |  |  |
| Description   | xx [int] —   | Controller                                       | address.   |                |                        |      |  |  |  |
|               | nn [float] —   | Accelerati                                       | ion value.   |                |                        |      |  |  |  |
| Range         | xx —   | 1 to 31  |  |                |                        |      |  |  |  |
|               | nn —   | > 10 <sup>-6</sup> an                            | $d < 10^{12}$  |                |                        |      |  |  |  |
| Units         | xx —   | None   |  |                |                        |      |  |  |  |
|               | nn —   | Preset uni                                       | ts/s <sup>2</sup>  |                |                        |      |  |  |  |
| Defaults      | <b>xx</b> Missing:   | Error B.   |  |                |                        |      |  |  |  |
|               | Out of range:  | Error B.   |  |                |                        |      |  |  |  |
|               | <b>nn</b> Missing:   | Error C.   |  |                |                        |      |  |  |  |
|               | Out of range:  | Error C.   |  |                |                        |      |  |  |  |
| Description   | can then be sav is the maximum   | ed in the cor<br>n acceleratio<br>ntion that wil | ATION state, this command sets the maximum acceleration value which<br>d in the controller's non-volatile memory using the PW command. This<br>acceleration that can be applied to the mechanical system. It is also the<br>tion that will be used for all moves unless a lower value is set in<br>EADY state. |                |                        |      |  |  |  |
|               | In DISABLE or READY state, this command sets the acceleration used for all subsequent moves. Its value can be up to the programmed value in CONFIGURATION state. This value is not saved in the controller's memory and will be lost after reboot. |  |  |                |                        |      |  |  |  |
| Returns       | If the sign "?" is used instead of <b>nn</b> , this command returns the current value for the state in which the controller is (either CONFIGURATION or DISABLE/READY).  |  |  |                |                        |      |  |  |  |
| Errors        | А —  | Unknown  | message code   | or floating po | int controller addr    | ess. |  |  |  |
|               | В —  | Controller                                       | address not co   | rrect.         |                        |      |  |  |  |
|               | С —  | Parameter  | missing or out   | of range.      |                        |      |  |  |  |
|               | D —  | Execution  | not allowed.   |                |                        |      |  |  |  |
|               | Н —  | Execution  | not allowed in   | NOT REFE       | RENCED state.          |      |  |  |  |
|               | L —  | Execution  | not allowed in   | HOMING st      | ate.                   |      |  |  |  |
|               | М —  | Execution  | not allowed in   | MOVING st      | ate.                   |      |  |  |  |
| Rel. Commands | JR —   | Set/Get je                                       | rk time.   |                |                        |      |  |  |  |
|               | VA —   | Set/Get ve                                       | elocity.   |                |                        |      |  |  |  |
| Example       | 1AC500  <br>1AC?   |  | ller #1 acceler<br>r returns 1AC5  |                | units/s <sup>2</sup> . |      |  |  |  |

| Usage         | Not Ref.  | Config.  | Disable                | Ready            | Motion                       |  |  |  |
|---------------|---|--|------------------------|------------------|------------------------------|--|--|--|
|               | —   | 0  | _                      | -                | -                            |  |  |  |
| Syntax        | <b>xxBAnn</b> or <b>xxB</b>   | SA?  |                        |                  |                              |  |  |  |
| Parameters    |   |  |                        |                  |                              |  |  |  |
| Description   | <b>xx</b> [int] —   | Controller a   | ddress.                |                  |                              |  |  |  |
|               | nn [float] —  | Backlash va  | lue.                   |                  |                              |  |  |  |
| Range         | xx —  | 1 to 31  |                        |                  |                              |  |  |  |
|               | nn —  | $\geq 0$ and $< 1$   | 012                    |                  |                              |  |  |  |
| Units         | xx —  | None   |                        |                  |                              |  |  |  |
|               | nn —  | Preset units   |                        |                  |                              |  |  |  |
| Defaults      | <b>xx</b> Missing:  | Error B.   |                        |                  |                              |  |  |  |
|               | Out of range:   | Error B.   |                        |                  |                              |  |  |  |
|               | nn Missing:   | Error C.   |                        |                  |                              |  |  |  |
|               | Out of range:   | Error C.   |                        |                  |                              |  |  |  |
| Description   | controller move   | The BA command sets the backlash compensation value. This is the value that the controller moves the motor in addition to the commanded distance with any move that reverses the direction of motion without changing the current position value (TP command). |                        |                  |                              |  |  |  |
|               | The BA command helps compensating for repeatable mechanical defects that appear<br>when reversing the direction of motion, for instance mechanical wear. The value 0<br>disables this function. This feature can be only used when the hysteresis compensation<br>(BH) is disabled. |  |                        |                  |                              |  |  |  |
|               | When a value d<br>same amount.  | ifferent from 0  | is set, the tra        | vel range of th  | ne stage is decreased by the |  |  |  |
| Returns       | If the sign "?" is value.   | s used instead   | of <b>nn</b> , this co | mmand return     | s the current programmed     |  |  |  |
| Errors        | А —   | Unknown m  | essage code o          | or floating poin | nt controller address.       |  |  |  |
|               | В —   | Controller a   | ddress not cor         | rect.            |                              |  |  |  |
|               | с —   | Parameter m  | issing or out          | of range.        |                              |  |  |  |
|               | D —   | Execution n  | ot allowed.            |                  |                              |  |  |  |
|               | н —   | Execution ne   | ot allowed in I        | NOT REFERI       | ENCED state.                 |  |  |  |
|               | J   | Execution no   | ot allowed in          | DISABLE sta      | te.                          |  |  |  |
|               | К —   | Execution ne   | ot allowed in          | READY state      |                              |  |  |  |
|               | L —   | Execution no   | ot allowed in          | HOMING stat      | te.                          |  |  |  |
|               | М —   | Execution ne   | ot allowed in I        | MOVING stat      | te.                          |  |  |  |
| Rel. Commands | BH —  | Set hysteres   | is compensation        | on.              |                              |  |  |  |
|               |   |  |                        |                  |                              |  |  |  |

# **BA**—Set/Get backlash compensation

Example 1BA0.005

Set controller #1 backlash compensation to 0.005 units.

| Usage         | Not Ref.   | Config.   | Disable<br>_   | Ready<br>_  | Motion  |                        |
|---------------|--|---|--|---|---|------------------------|
| Syntax        | xxBHnn or xxH  | -   |  |   |   |                        |
| Parameters    |  |   |  |   |   |                        |
| Description   | xx [int] —   | Controller  | address.   |   |   |                        |
| -             | nn [float] —   | Hysteresis  | value.   |   |   |                        |
| Range         | xx —   | 1 to 31   |  |   |   |                        |
| C             | nn —   | $\geq 0$ and <  | 10 <sup>12</sup>   |   |   |                        |
| Units         | xx —   | None  |  |   |   |                        |
|               | nn —   | Preset unit   | S  |   |   |                        |
| Defaults      | xx Missing:  | Error B.  |  |   |   |                        |
|               | Out of range:  | Error B.  |  |   |   |                        |
|               | Floating point:  | Error A.  |  |   |   |                        |
|               | nn Missing:  | Error C.  |  |   |   |                        |
|               | Out of range:  | Error C.  |  |   |   |                        |
| Description   | than zero, the commanded dis<br>the hysteresis co<br>final position go | ontroller will<br>stance plus the<br>compensation<br>ets always apper non-repea | issue for each<br>he hysteresis co<br>value in the ne<br>proached from | move in the p<br>mpensation va<br>egative direction<br>the same direction | When set to a value difference<br>ositive direction a move of<br>lue, and then a second mo<br>on. This motion ensures that<br>ction and distance and help<br>hysteresis or mechanical | f the<br>ve of<br>at a |
|               | The value 0 dise<br>backlash compe                                     |   |  |   | not be used when the  |                        |
|               | When a value d same amount in  |   |  | avel range of t   | ne stage is decreased by th   | e                      |
|               |  |   | N  | ОТЕ   |   |                        |
|               | 0  | -   |  | •   | sis compensation are not<br>will make the stage fail.   |                        |
| Returns       | If the sign "?" i value.   | s used instea   | d of <b>nn</b> , this co   | ommand return   | s the current programmed  |                        |
| Errors        | A —  | Unknown   | message code   | or floating poi   | nt controller address.  |                        |
|               | в —  | Controller  | address not co   | rrect.  |   |                        |
|               | с —  | Parameter   | missing or out   | of range.   |   |                        |
|               | D —  | Execution   | not allowed.   |   |   |                        |
|               | н —  | Execution   | not allowed in   | NOT REFER   | ENCED state.  |                        |
|               | J —  | Execution   | not allowed in   | DISABLE sta   | te.   |                        |
|               | К —  | Execution   | not allowed in   | READY state   |   |                        |
|               | L —  | Execution   | not allowed in   | HOMING sta  | te.   |                        |
|               | М —  | Execution   | not allowed in   | MOVING sta  | te.   |                        |
| Rel. Commands | BA —   | Set backla  | sh compensatio   | on.   |   |                        |
| Example       | 1BH0.015   | Set control   | ller #1 backlas  | h compensatio   | n to 0.015 units.   |                        |

# **BH**— Set/Get hysteresis compensation

# FR — Set/Get stepper motor configuration

| Usage       | Not Ref.   | Config.                   | Disable  | Ready           | Motion                  |  |  |  |  |
|-------------|--|---------------------------|--|-----------------|-------------------------|--|--|--|--|
|             | _  | 0                         | _  | _               | -                       |  |  |  |  |
| Syntax      | xxFRSnn xx   | xxFRSnn, xxFRM? or xxFRS? |  |                 |                         |  |  |  |  |
| Parameters  |  |                           |  |                 |                         |  |  |  |  |
| Description | xx [int] —   | Controller                | address.   |                 |                         |  |  |  |  |
|             | Mmm [int]—<br>Snn [float] —  |                           | f micro-steps p<br>lisplacement le                                 | -               | 0 of unit.              |  |  |  |  |
| Range       | xx —   | 1 to 31                   |  |                 |                         |  |  |  |  |
|             | mm —   | $> 0$ and $\leq$          | 2000   |                 |                         |  |  |  |  |
|             | nn —   | > 10 <sup>-6</sup> and    | $l < 10^{12}$  |                 |                         |  |  |  |  |
| Units       | xx —   | None.                     |  |                 |                         |  |  |  |  |
|             | Mmm —<br>Snn —   | None.<br>1/1000 of        | unit.  |                 |                         |  |  |  |  |
| Defaults    | <b>xx</b> Missing:   | Error B.                  |  |                 |                         |  |  |  |  |
|             | Out of range:  | Error B.                  |  |                 |                         |  |  |  |  |
|             | mm Missing:  | Error C.                  |  |                 |                         |  |  |  |  |
|             | Out of range:  | Error C.                  |  |                 |                         |  |  |  |  |
|             | <b>nn</b> Missing:   | Error C.                  |  |                 |                         |  |  |  |  |
|             | Out of range:  | Error C.                  |  |                 |                         |  |  |  |  |
| Description | FRM: For com   | patibility. No            | effect. Alway  | s 128 µsteps.   |                         |  |  |  |  |
|             | FRS: This com  | mand sets the             | hand sets the displacement length per full step in 1/1000 of unit. |                 |                         |  |  |  |  |
| Returns     | If the sign "?" is used instead of <b>mm</b> or <b>nn</b> , this command returns the current programmed value. |                           |  |                 |                         |  |  |  |  |
| Errors      | А —  | Unknown                   | message code   | or floating po  | int controller address. |  |  |  |  |
|             | В —  | Controller                | address not co   | orrect.         |                         |  |  |  |  |
|             | С —  | Parameter                 | missing or out   | t of range.     |                         |  |  |  |  |
|             | D —  | Execution                 | not allowed.   |                 |                         |  |  |  |  |
|             | Н —  | Execution                 | not allowed in   | NOT REFE        | RENCED state.           |  |  |  |  |
|             | J —  | Execution                 | not allowed in   | n DISABLE st    | ate.                    |  |  |  |  |
|             | К —  | Execution                 | not allowed in   | n READY stat    | e.                      |  |  |  |  |
|             | L —  | Execution                 | not allowed in   | n HOMING st     | ate.                    |  |  |  |  |
|             | М —  | Execution                 | not allowed in   | n MOVING st     | ate.                    |  |  |  |  |
| Example     | 1FRS10   | Set contro                | ller #1 full step  | o value to 10 r | nilli-units.            |  |  |  |  |

# HT — Set/Get HOME search type

| Usage         | Not Ref.  | Config.  | Disable                  | Ready            | Motion                       |  |  |  |  |
|---------------|---|--|--------------------------|------------------|------------------------------|--|--|--|--|
|               | -   | 0  | -                        | -                | _                            |  |  |  |  |
| Syntax        | xxHTnn or xx  | HT?  |                          |                  |                              |  |  |  |  |
| Parameters    |   |  |                          |                  |                              |  |  |  |  |
| Description   | <b>xx</b> [int] —   | Controller   | address.                 |                  |                              |  |  |  |  |
|               | <b>nn</b> [int] —   | Home sear  | ch type identif          | ier.             |                              |  |  |  |  |
| Range         | xx —  | 1 to 31  |                          |                  |                              |  |  |  |  |
|               | nn —  | 1 use curre  | nt position as 1         | HOME.            |                              |  |  |  |  |
|               |   | 2 use MZ s   | witch (mechar            | nical zero) to c | letect HOME position.        |  |  |  |  |
|               |   | 4 use EoR-   | switch (negat            | ive end of ran   | ge) to detect HOME position. |  |  |  |  |
| Units         | xx —  | None.  |                          |                  |                              |  |  |  |  |
|               | nn —  | None.  |                          |                  |                              |  |  |  |  |
| Defaults      | xx Missing:   | Error B.   |                          |                  |                              |  |  |  |  |
|               | Out of range:   | Error B.   |                          |                  |                              |  |  |  |  |
|               | nn Missing:   | Error C.   |                          |                  |                              |  |  |  |  |
|               | Out of range:   | Error C.   |                          |                  |                              |  |  |  |  |
| Description   | This command  | and sets the type of HOME search used with the OR command. |                          |                  |                              |  |  |  |  |
|               |   | NOTE   |                          |                  |                              |  |  |  |  |
|               | The homing set on the positive end of run and hysteresis compensation are not compatible. Any attempt to use both features together will make the stage fail. |  |                          |                  |                              |  |  |  |  |
| Returns       | If the sign "?" value.  | is used instead  | d of <b>nn</b> , this co | ommand return    | ns the current programmed    |  |  |  |  |
| Errors        | А —   | Unknown  | message code o           | or floating poi  | nt controller address.       |  |  |  |  |
|               | в —   | Controller   | address not co           | rrect.           |                              |  |  |  |  |
|               | с —   | Parameter  | missing or out           | of range.        |                              |  |  |  |  |
|               | D —   | Execution  | not allowed.             |                  |                              |  |  |  |  |
|               | н —   | Execution  | not allowed in           | NOT REFER        | ENCED state.                 |  |  |  |  |
|               | J —   | Execution  | not allowed in           | DISABLE sta      | ate.                         |  |  |  |  |
|               | К —   | Execution  | not allowed in           | READY state      | ð.                           |  |  |  |  |
|               | L —   | Execution  | not allowed in           | HOMING sta       | te.                          |  |  |  |  |
|               | м —   | Execution  | not allowed in           | MOVING sta       | te.                          |  |  |  |  |
| Rel. Commands | ОН —  | Set/Get HO   | OME search ve            | locity.          |                              |  |  |  |  |
|               | OR —  | Execute H  | OME search.              |                  |                              |  |  |  |  |
|               | ОТ —  | Set HOME   | search time-o            | ut.              |                              |  |  |  |  |
| Example       | 1HT1  | Set control  | ler #1 HOME              | sequence to u    | se current position.         |  |  |  |  |

# ID — Set/Get stage identifier

| Usage       | Not Ref.  | Config.  | Disable           | Ready            | Motion                |     |  |  |
|-------------|---|--|-------------------|------------------|-----------------------|-----|--|--|
|             | -   | 0  |                   |                  | _                     |     |  |  |
| Syntax      | xxIDnn or xxII  | D?   |                   |                  |                       |     |  |  |
| Parameters  |   |  |                   |                  |                       |     |  |  |
| Description | <b>xx</b> [int] —   | Controller   | address.          |                  |                       |     |  |  |
|             | <b>nn</b> [string] —  | Stage iden   | tifier string.    |                  |                       |     |  |  |
| Range       | xx —  | 1 to 31  |                   |                  |                       |     |  |  |
|             | nn —  | 1 to 31 AS   | CII characters.   |                  |                       |     |  |  |
| Units       | xx —  | None   |                   |                  |                       |     |  |  |
|             | nn —  | None   |                   |                  |                       |     |  |  |
| Defaults    | <b>xx</b> Missing:  | Error B.   |                   |                  |                       |     |  |  |
|             | Out of range:   | Error B.   |                   |                  |                       |     |  |  |
|             | nn Missing:   | Error C.   |                   |                  |                       |     |  |  |
|             | Out of range:   | Error C.   |                   |                  |                       |     |  |  |
| Description | The ID command sets the stage identifier in the form of a character string. Any printable character can be used ; spaces are admissible only if the string is enclosed in quotes, "like this". If not, spaces and tabs are ignored.<br>In CONFIGURATION state, this command sets a new value for the stage identifier |  |                   |                  |                       |     |  |  |
|             | which can then  | can then be saved in the device's non-volatile memory with the PW command. It he default value that will be used unless a different value is set in DISABLE or |                   |                  |                       |     |  |  |
|             | In DISABLE or READY state, this command allows setting a new working parameter<br>for the stage identifier. This value is not saved in the controller's memory and will be<br>lost after reboot.  |  |                   |                  |                       |     |  |  |
| Returns     | If the sign "?" is used instead of <b>nn</b> , this command returns the current identifier string for the state in which the controller is (either CONFIGURATION or DISABLE/READY).   |  |                   |                  |                       |     |  |  |
| Errors      | A —   | Unknown  | message code      | or floating po   | int controller addres | SS. |  |  |
|             | В —   | Controller   | address not co    | rrect.           |                       |     |  |  |
|             | С —   | Parameter  | missing or out    | of range.        |                       |     |  |  |
|             | D —   | Execution  | not allowed.      |                  |                       |     |  |  |
|             | Н —   | Execution  | not allowed in    | NOT REFER        | ENCED state.          |     |  |  |
|             | L —   | Execution  | not allowed in    | HOMING sta       | ate.                  |     |  |  |
|             | М —   | Execution  | not allowed in    | MOVING sta       | nte.                  |     |  |  |
| Example     | 1ID?  | Get stage i  | identifier for co | ontroller #1.    |                       |     |  |  |
| - 11        | D URS100CC  | Set control  | ller #1's stage   | identifier to: l | URS100CC.             |     |  |  |

# JR — Set/Get jerk time

| Usage         | Not Ref.  | Config.          | Disable               | Ready           | Motion                                       |      |  |
|---------------|---|------------------|-----------------------|-----------------|--|------|--|
|               | -   | 0                |                       |                 | _  |      |  |
| Syntax        | xxJRnn or xx  | JR?              |                       |                 |  |      |  |
| Parameters    |   |                  |                       |                 |  |      |  |
| Description   | xx [int] —  | Controller       | address.              |                 |  |      |  |
|               | nn [float] —  | Jerk time        | value.                |                 |  |      |  |
| Range         | xx —  | 1 to 31          |                       |                 |  |      |  |
|               | nn —  | > <b>0.001</b> a | nd < 10 <sup>12</sup> |                 |  |      |  |
| Units         | xx —  | None.            |                       |                 |  |      |  |
|               | nn —  | Seconds.         |                       |                 |  |      |  |
| Defaults      | xx Missing:   | Error B.         |                       |                 |  |      |  |
|               | Out of range:   | Error B.         |                       |                 |  |      |  |
|               | nn Missing:   | Error C.         |                       |                 |  |      |  |
|               | Out of range:   | Error C.         |                       |                 |  |      |  |
| Description   |   |                  | •                     |                 | es the time to reach the shanics and smoothe |      |  |
|               | In CONFIGURATION state, this command sets the value for the maximum jerk time which can then be saved in the controller's non-volatile memory using the PW command. It is also the default value that will be used unless a different value is set in DISABLE or READY state. |                  |                       |                 |  |      |  |
|               | In DISABLE or READY state, this command allows setting a new working parameter<br>for the maximum jerk time. This value is not saved in the controller's memory and will<br>be lost after reboot.   |                  |                       |                 |  |      |  |
| Returns       |   | state in which   |                       |                 | ns the current progra<br>FIGURATION or       | mmed |  |
| Errors        | А —   | Unknown          | message code          | or floating poi | nt controller address                        | 5.   |  |
|               | В —   | Controller       | address not co        | rrect.          |  |      |  |
|               | С —   | Parameter        | missing or out        | of range.       |  |      |  |
|               | D —   | Execution        | impossible (ax        | is in moveme    | nt).   |      |  |
|               | Н —   | Execution        | not allowed in        | NOT REFER       | ENCED state.                                 |      |  |
|               | L —   | Execution        | not allowed in        | HOMING sta      | te.  |      |  |
|               | М —   | Execution        | not allowed in        | MOVING sta      | te.  |      |  |
| Rel. Commands | AC —  | Set/Get ac       | celeration.           |                 |  |      |  |
|               | VA —  | Set/Get ve       | locity.               |                 |  |      |  |
|               |   |                  |                       |                 |  |      |  |

Example

1JR0.05 |

Set controller #1 jerk time to 0.05 seconds.

## **MM**— Enter/Leave DISABLE state

| Usage         | Not Re  | ef.                         | Config.        | Disable  | Ready            | Motion  |  |  |
|---------------|---|-----------------------------|----------------|--|------------------|---|--|--|
| Syntax        | xxMMnn or xxMM?   |                             |                |  |                  |   |  |  |
| Parameters    |   |                             |                |  |                  |   |  |  |
| Description   | xx [int]  | [int] — Controller address. |                |  |                  |   |  |  |
|               | nn [int]  |                             | Whether to     | o enter (1) or le                              | eave (0) the D   | SABLE state.  |  |  |
| Range         | XX  |                             | 0 to 31        |  |                  |   |  |  |
|               | nn  |                             | 0 changes      | state from RE                                  | ADY to DISA      | BLE.  |  |  |
|               |   |                             | 1 changes      | state from DIS                                 | SABLE to REA     | ADY.  |  |  |
| Units         | XX  |                             | None.          |  |                  |   |  |  |
|               | nn  |                             | None.          |  |                  |   |  |  |
| Defaults      | xx Miss   | sing:                       | Change to      | 0 (will forwar                                 | d this commar    | nd to all controllers).   |  |  |
|               | Out of ra   | inge:                       | Error B.       |  |                  |   |  |  |
|               | nn Miss   | sing:                       | Error C.       |  |                  |   |  |  |
|               | Out of ra   | inge:                       | Error C.       |  |                  |   |  |  |
| Description   | When the MM command is sent without preceding controller number or the controller number is 0, the MM command is executed on all controllers. |                             |                |  |                  |   |  |  |
|               | MM0 changes the controller's state from READY to DISABLE. In DISABLE state the control loop is open and the motor is not powered.             |                             |                |  |                  |   |  |  |
|               | point posi  | ition is                    | s set equal to | its current pos                                | sition and the o | EADY. The controller's set<br>control loop gets closed<br>is cleared and the motor is |  |  |
| Returns       | -   |                             |                | nd of <b>nn</b> , this co<br>e list of control |                  | ns the current state. Refer to the  |  |  |
| Errors        | А   |                             | Unknown        | message code                                   | or floating poi  | nt controller address.  |  |  |
|               | В   |                             | Controller     | address not co                                 | orrect.          |   |  |  |
|               | С   |                             | Parameter      | missing or out                                 | t of range.      |   |  |  |
|               | D   |                             | Execution      | not allowed.                                   |                  |   |  |  |
|               | Н   |                             | Execution      | not allowed in                                 | NOT REFER        | ENCED state.  |  |  |
|               | Ι   |                             | Execution      | not allowed in                                 | CONFIGUR         | ATION state.  |  |  |
|               | L   |                             | Execution      | not allowed in                                 | HOMING sta       | ite.  |  |  |
|               | М   |                             | Execution      | not allowed in                                 | MOVING sta       | ite.  |  |  |
| Rel. Commands | PW  | —                           | Enter/leav     | e CONFIGUR                                     | ATION state.     |   |  |  |
| Frampla       | MM  | 0                           | 111 contro     | llaws go to DIS                                | ADIE state       |   |  |  |

Example

MM0 | All controllers go to DISABLE state.

## **OH** — **Set/Get HOME search velocity**

| Usage         | Not Re             | ef.  | Config.                | Disable                  | Ready           | Motion                    |  |  |
|---------------|--------------------|--|------------------------|--------------------------|-----------------|---------------------------|--|--|
|               | _                  |  | 0                      | _                        | _               | -                         |  |  |
| Syntax        | xxOHnn             | or <b>xx(</b>  | OH?                    |                          |                 |                           |  |  |
| Parameters    |                    |  |                        |                          |                 |                           |  |  |
| Description   | xx [int]           |  | Controller             | address.                 |                 |                           |  |  |
|               | nn [float]         | nn [float] — HOME search velocity.   |                        |                          |                 |                           |  |  |
| Range         | XX                 |  | 1 to 31                |                          |                 |                           |  |  |
|               | nn                 |  | > 10 <sup>-6</sup> and | < 10 <sup>12</sup>       |                 |                           |  |  |
| Units         | XX                 |  | None.                  |                          |                 |                           |  |  |
|               | nn                 |  | Preset units           | s/s.                     |                 |                           |  |  |
| Defaults      | xx Mis             | sing:  | Error B.               |                          |                 |                           |  |  |
|               | Out of ra          | ange:  | Error B.               |                          |                 |                           |  |  |
|               | nn Mis             | sing:  | Error C.               |                          |                 |                           |  |  |
|               | Out of ra          | ange:  | Error C.               |                          |                 |                           |  |  |
| Description   | This com           | This command sets the maximum velocity used by the controller for the HOME search. |                        |                          |                 |                           |  |  |
| Returns       | If the sign value. | n "?" i  | s used instead         | d of <b>nn</b> , this co | ommand return   | ns the current programmed |  |  |
| Errors        | А                  |  | Unknown 1              | nessage code             | or floating poi | nt controller address.    |  |  |
|               | В                  |  | Controller             | address not co           | rrect.          |                           |  |  |
|               | С                  |  | Parameter              | missing or out           | of range.       |                           |  |  |
|               | D                  |  | Execution              | not allowed.             |                 |                           |  |  |
|               | Н                  |  | Execution              | not allowed in           | NOT REFER       | ENCED state.              |  |  |
|               | J                  |  | Execution              | not allowed in           | DISABLE sta     | ite.                      |  |  |
|               | Κ                  |  | Execution              | not allowed in           | READY state     | ).                        |  |  |
|               | L                  |  | Execution              | not allowed in           | HOMING sta      | te.                       |  |  |
|               | Μ                  |  | Execution              | not allowed in           | MOVING sta      | te.                       |  |  |
| Rel. Commands | HT                 |  | Set/Get HC             | ME search ty             | pe.             |                           |  |  |
|               | OR                 |  | Execute H              | OME search.              |                 |                           |  |  |
|               | ОТ                 |  | Set HOME               | search time-o            | ut.             |                           |  |  |
|               |                    |  |                        |                          |                 |                           |  |  |

**Example** 10H50 | Set controller #1 HOME search velocity to 50 units/s.

## **OR** — Execute HOME search

| Usage                | Not Ref.                    | Config.  | Disable          | Ready             | Motion  |  |  |  |
|----------------------|-----------------------------|--|------------------|-------------------|---|--|--|--|
|                      | •                           | —  | -                | -                 | _   |  |  |  |
| Syntax               | xxOR                        |  |                  |                   |   |  |  |  |
| Parameters           |                             |  |                  |                   |   |  |  |  |
| Description          | <b>xx</b> [int] —           | Controller   | address.         |                   |   |  |  |  |
| Range                | xx —                        | 1 to 31  |                  |                   |   |  |  |  |
| Units                | xx —                        | None.  |                  |                   |   |  |  |  |
| Defaults             | <b>xx</b> Missing:          | Error B.   |                  |                   |   |  |  |  |
|                      | Out of range:               | Error B.   |                  |                   |   |  |  |  |
|                      | <b>nn</b> Missing:          | Error C.   |                  |                   |   |  |  |  |
|                      | Out of range:               | Error C.   |                  |                   |   |  |  |  |
| Description          | This command defined by the |  |                  | IOME search       | according to the algorithm                          |  |  |  |
|                      |                             | NOT REFERENCED state, for instance after system start, any positioner must<br>omed with the OR command before further motion commands can be |                  |                   |   |  |  |  |
|                      |                             | is present (ex   | cept end-of-ru   | ns). Refer to the | ED state and only when no he TS command to get more |  |  |  |
| Errors               | A —                         | Unknown  | message code     | or floating poi   | nt controller address.                              |  |  |  |
|                      | В —                         | Controller   | address not co   | rrect.            |   |  |  |  |
|                      | С —                         | Parameter  | missing or out   | of range.         |   |  |  |  |
|                      | D —                         | Execution  | not allowed.     |                   |   |  |  |  |
|                      | Е —                         | home sequ  | ence already st  | arted.            |   |  |  |  |
|                      | I —                         | Execution  | not allowed in   | CONFIGURA         | ATION state.  |  |  |  |
|                      | J —                         | Execution  | not allowed in   | DISABLE sta       | ite.  |  |  |  |
|                      | К —                         | Execution  | not allowed in   | READY state       | ).  |  |  |  |
|                      | L —                         | Execution  | not allowed in   | HOMING sta        | te.   |  |  |  |
|                      | М —                         | Execution  | not allowed in   | MOVING sta        | te.   |  |  |  |
| <b>Rel.</b> Commands | НТ —                        | Set HOME   | search type.     |                   |   |  |  |  |
|                      | ОН —                        | Set HOME   | e search velocit | y.                |   |  |  |  |
|                      | ОТ —                        | Set HOME   | E search time-o  | ut.               |   |  |  |  |
| Example              | 10R                         | Execute H  | OME search w     | ith controller    | #1.   |  |  |  |

| Usage         | Not Re  | ef.                                   | Config.       | Disable                   | Ready           | Motion                    |  |  |
|---------------|---|---------------------------------------|---------------|---------------------------|-----------------|---------------------------|--|--|
|               | _   |                                       | 0             | _                         | _               | _                         |  |  |
| Syntax        | xxOTnn  | or xx(                                | DT?           |                           |                 |                           |  |  |
| Parameters    |   |                                       |               |                           |                 |                           |  |  |
| Description   | xx [int]  | <b>xx</b> [int] — Controller address. |               |                           |                 |                           |  |  |
|               | nn [float]  |                                       | HOME tir      | ne-out.                   |                 |                           |  |  |
| Range         | XX  | xx — 1 to 31                          |               |                           |                 |                           |  |  |
|               | nn  |                                       | > 1 and <     | : 1000                    |                 |                           |  |  |
| Units         | XX  | —                                     | None.         |                           |                 |                           |  |  |
|               | nn  | —                                     | Seconds       |                           |                 |                           |  |  |
| Defaults      | xx Mis  | sing:                                 | Error B.      |                           |                 |                           |  |  |
|               | Out of ra   | inge:                                 | Error B.      |                           |                 |                           |  |  |
|               | nn Mis  | sing:                                 | Error C.      |                           |                 |                           |  |  |
|               | Out of ra   | inge:                                 | Error C.      |                           |                 |                           |  |  |
| Description   | This command sets the time-out value for the HOME search. When the HOME search does not finish successfully before this delay elapses, the HOME search is aborted and an error is recorded. |                                       |               |                           |                 |                           |  |  |
| Returns       | If the sign value.  | 1 " <b>?</b> " i                      | s used instea | nd of <b>nn</b> , this co | ommand return   | ns the current programmed |  |  |
| Errors        | А   | —                                     | Unknown       | message code              | or floating poi | int controller address.   |  |  |
|               | В   | —                                     | Controller    | address not co            | rrect.          |                           |  |  |
|               | С   | —                                     | Parameter     | missing or out            | of range.       |                           |  |  |
|               | D   | —                                     | Execution     | not allowed.              |                 |                           |  |  |
|               | Н   | _                                     | Execution     | not allowed in            | NOT REFER       | ENCED state.              |  |  |
|               | J   | _                                     | Execution     | not allowed in            | DISABLE sta     | ate.                      |  |  |
|               | Κ   |                                       | Execution     | not allowed in            | READY state     | 2.                        |  |  |
|               | L   |                                       | Execution     | not allowed in            | HOMING sta      | ite.                      |  |  |
|               | М   |                                       | Execution     | not allowed in            | MOVING sta      | ite.                      |  |  |
| Rel. Commands | HT  |                                       | Set HOM       | E search type.            |                 |                           |  |  |
|               | ОН  | —                                     | Set HOM       | E search veloci           | ty.             |                           |  |  |
|               | OR  |                                       | Execute H     | IOME search.              |                 |                           |  |  |
| Example       | 10T2.   | 2                                     | Set contro    | ller #1 HOME              | time-out to 2   | 2 seconds.                |  |  |

## **OT** — Set/Get HOME search time-out

## PA — Move absolute

| Usage         | Not Ref.               | Config.  | Disable                   | Ready            | Motion   |         |  |  |  |  |
|---------------|------------------------|--|---------------------------|------------------|--|---------|--|--|--|--|
| Syntax        | –<br>xxPAnn or xx      | –<br>PA?   | —                         | •                | _  |         |  |  |  |  |
| Parameters    |                        |  |                           |                  |  |         |  |  |  |  |
| Description   | xx [int] —             | Controller   | address.                  |                  |  |         |  |  |  |  |
|               | nn [float] —           |  | New absolute position.    |                  |  |         |  |  |  |  |
| Range         | xx —                   | 1 to 31  | F                         |                  |  |         |  |  |  |  |
| 8             | nn —                   | $\geq$ SL and  | l≤SR                      |                  |  |         |  |  |  |  |
| Units         | xx —                   | None.  |                           |                  |  |         |  |  |  |  |
|               | nn —                   | Preset uni   | ts.                       |                  |  |         |  |  |  |  |
| Defaults      | xx Missing:            | Error B.   |                           |                  |  |         |  |  |  |  |
|               | Out of range:          | Error B.   |                           |                  |  |         |  |  |  |  |
|               | nn Missing:            | Error C.   |                           |                  |  |         |  |  |  |  |
|               | Out of range:          | Error C.   |                           |                  |  |         |  |  |  |  |
| Description   |                        | The PA command initiates an absolute move. When received, the positioner will move, with the predefined acceleration and velocity, to the new absolute position specified by |                           |                  |  |         |  |  |  |  |
|               |                        | ner or equal to  | o the negative s          | ,                | D when the new absolut<br>(SL), AND lower or equ |         |  |  |  |  |
|               | The controller         | always round   | ls the new targe          | et position to t | he closest micro-step po                         | sition. |  |  |  |  |
| Returns       | If the sign "?" value. | is used instea   | ad of <b>nn</b> , this co | ommand return    | ns the target absolute po                        | sition  |  |  |  |  |
| Errors        | А —                    | Unknown  | message code              | or floating poi  | nt controller address.                           |         |  |  |  |  |
|               | В —                    | Controller   | address not co            | rrect.           |  |         |  |  |  |  |
|               | С —                    | Parameter  | missing or out            | of range.        |  |         |  |  |  |  |
|               | D —                    | Execution  | not allowed.              |                  |  |         |  |  |  |  |
|               | G —                    | Target po  | sition out of lin         | nits.            |  |         |  |  |  |  |
|               | Н —                    | Execution  | not allowed in            | NOT REFER        | ENCED state.                                     |         |  |  |  |  |
|               | I —                    | Execution  | not allowed in            | CONFIGUR         | ATION state.                                     |         |  |  |  |  |
|               | J —                    | Execution  | not allowed in            | DISABLE sta      | ate.   |         |  |  |  |  |
|               | L —                    | Execution  | not allowed in            | HOMING sta       | te.  |         |  |  |  |  |
|               | М —                    | Execution  | not allowed in            | MOVING sta       | te.  |         |  |  |  |  |
| Rel. Commands | PR —                   | Move rela  | tive.                     |                  |  |         |  |  |  |  |
|               | PT —                   |  | n time for a rel          | ative move.      |  |         |  |  |  |  |
|               | TH —                   | -  | oint position.            |                  |  |         |  |  |  |  |
|               | TP —                   | Get curren   | nt position.              |                  |  |         |  |  |  |  |
| Evenula       | 10422                  | Manamag  | iti an an an aont         | allar #1 to ab   | achita nasition 2.2 mits                         |         |  |  |  |  |

**Example** 1PA2.2 | *Move positioner on controller #1 to absolute position 2.2 units.* 

## **PR** — Move relative

| Usage         | Not Ref.   | Config.   | Disable  | Ready             | Motion                          |  |  |  |  |
|---------------|--|---|--|-------------------|---------------------------------|--|--|--|--|
| Syntax        | xxPRnn or xxI  | -<br>PR?  | _  | •                 |                                 |  |  |  |  |
| Parameters    |  | . <b>.</b> .  |  |                   |                                 |  |  |  |  |
| Description   | xx [int] —   | Controller  | address.   |                   |                                 |  |  |  |  |
| 2000-19000    | nn [float] —   | Displacem   |  |                   |                                 |  |  |  |  |
| Range         | xx —   | 1 to 31   |  |                   |                                 |  |  |  |  |
| 8             | nn —   |   | $\mathbf{P}$ ) and $\leq (\mathbf{SR} - \mathbf{P})$ | TP)               |                                 |  |  |  |  |
| Units         | xx —   | None.   | , – (  | ,                 |                                 |  |  |  |  |
|               | nn —   | Preset unit   | s.   |                   |                                 |  |  |  |  |
| Defaults      | xx Missing:  | Error B.  |  |                   |                                 |  |  |  |  |
|               | Out of range:  | Error B.  |  |                   |                                 |  |  |  |  |
|               | nn Missing:  | Error C.  |  |                   |                                 |  |  |  |  |
|               | Out of range:  | Error C.  |  |                   |                                 |  |  |  |  |
| Description   | with the predef  | The PR command initiates a relative move. When received, the positioner will move, with the predefined acceleration and velocity, to a new absolute position <b>nn</b> units away from the current absolute position. |  |                   |                                 |  |  |  |  |
|               | The PR command gets only accepted in READY state, AND when the distance of the positioner to the software limit in the same direction is longer than the commanded displacement. |   |  |                   |                                 |  |  |  |  |
|               | The controller   | always round  | s the new targe                                      | t position to the | he closest micro-step position. |  |  |  |  |
| Returns       | If the sign "?" a value.   | is used instea  | d of <b>nn</b> , this co                             | mmand return      | as the target absolute position |  |  |  |  |
| Errors        | А —  | Unknown   | message code o                                       | or floating poi   | nt controller address.          |  |  |  |  |
|               | В —  | Controller  | address not co                                       | rrect.            |                                 |  |  |  |  |
|               | С —  | Parameter   | missing or out                                       | of range.         |                                 |  |  |  |  |
|               | D —  | Execution   | not allowed.   |                   |                                 |  |  |  |  |
|               | G —  | Displacem   | ent out of limit                                     | S.                |                                 |  |  |  |  |
|               | н —  | Execution   | not allowed in                                       | NOT REFER         | ENCED state.                    |  |  |  |  |
|               | I —  | Execution   | not allowed in                                       | CONFIGURA         | ATION state.                    |  |  |  |  |
|               | J —  |   | not allowed in                                       |                   |                                 |  |  |  |  |
|               | L —  |   | not allowed in                                       |                   |                                 |  |  |  |  |
|               | М —  |   | not allowed in                                       | MOVING sta        | te.                             |  |  |  |  |
| Rel. Commands | PA —   | Move abso   |  |                   |                                 |  |  |  |  |
|               | PT —   |   | n time for a rela                                    | ative move.       |                                 |  |  |  |  |
|               | TH —   | -   | int position.  |                   |                                 |  |  |  |  |
|               | TP —   | Get curren  | t position.  |                   |                                 |  |  |  |  |
| Example       | 1PR2.2   | -   | tioner on contr<br>urrent position.                  |                   | new position 2.2 units away     |  |  |  |  |

| Usage         | Not Ref.            | Config.  | Disable                              | Ready           | Motion                      |  |  |  |  |  |
|---------------|---------------------|--|--------------------------------------|-----------------|-----------------------------|--|--|--|--|--|
|               | _                   | _  | ٠                                    | •               | •                           |  |  |  |  |  |
| Syntax        | xxPTnn              |  |                                      |                 |                             |  |  |  |  |  |
| Parameters    |                     |  |                                      |                 |                             |  |  |  |  |  |
| Description   | <b>xx</b> [int] —   | <b>xx</b> [int] — Controller address.  |                                      |                 |                             |  |  |  |  |  |
|               | nn [float] —        | nn [float] — Displacement.   |                                      |                 |                             |  |  |  |  |  |
| Range         | xx —                | 1 to 31  |                                      |                 |                             |  |  |  |  |  |
|               | nn —                | > 10 <sup>-6</sup> and   | $d < 10^{12}$                        |                 |                             |  |  |  |  |  |
| Units         | xx —                | None.  |                                      |                 |                             |  |  |  |  |  |
|               | nn —                | Preset uni   | ts.                                  |                 |                             |  |  |  |  |  |
| Defaults      | <b>xx</b> Missing:  | Error B.   |                                      |                 |                             |  |  |  |  |  |
|               | Out of range:       | Error B.   |                                      |                 |                             |  |  |  |  |  |
|               | <b>nn</b> Missing:  | Error C.   |                                      |                 |                             |  |  |  |  |  |
|               | Out of range:       | Error C.   |                                      |                 |                             |  |  |  |  |  |
| Description   | The PT comma        | mmands helps evaluating move times for an efficient program flow.  |                                      |                 |                             |  |  |  |  |  |
|               | seconds, necess     | g the PT command, the controller computes and returns the time, in<br>sary to execute a relative move of displacement <b>nn</b> with the current<br>leters (velocity, acceleration, etc.). The controller does not execute any |                                      |                 |                             |  |  |  |  |  |
| Errors        | A —                 | Unknown  | message code                         | or floating poi | nt controller address.      |  |  |  |  |  |
|               | В —                 | Controller   | address not co                       | rrect.          |                             |  |  |  |  |  |
|               | С —                 | Parameter  | missing or out                       | of range.       |                             |  |  |  |  |  |
|               | D —                 | Execution  | not allowed.                         |                 |                             |  |  |  |  |  |
|               | Н —                 | Execution  | not allowed in                       | NOT REFER       | ENCED state.                |  |  |  |  |  |
|               | I —                 | Execution  | not allowed in                       | CONFIGUR        | ATION state.                |  |  |  |  |  |
| Rel. Commands | PA —                | Move abs   | olute.                               |                 |                             |  |  |  |  |  |
|               | PR —                | Move rela  | tive.                                |                 |                             |  |  |  |  |  |
|               | тн —                | Get set-po   | oint position.                       |                 |                             |  |  |  |  |  |
|               | TP —                | Get curren   | nt position.                         |                 |                             |  |  |  |  |  |
| Example       | 1PT2.2  <br>1PT0.25 |  | o move position<br>r returns: 0.25 s |                 | <i>ler #1 by 2.2 units.</i> |  |  |  |  |  |

# PT — Get motion time for a relative move

### **PW**— Enter/Leave CONFIGURATION state

| Usage         | Not Ref.   | Config.  | Disable                  | Ready           | Motion                         |  |  |  |  |
|---------------|--|--|--------------------------|-----------------|--------------------------------|--|--|--|--|
| Syntax        | xxPWnn or xxPW?  |  |                          |                 |                                |  |  |  |  |
| Parameters    |  |  |                          |                 |                                |  |  |  |  |
| Description   | <b>xx</b> [int] — Controller address.  |  |                          |                 |                                |  |  |  |  |
|               | <b>nn</b> [int] —  | Whether to enter (1) or leave (0) the CONFIGURATION state.   |                          |                 |                                |  |  |  |  |
| Range         | xx —   | xx — 1 to 31   |                          |                 |                                |  |  |  |  |
|               | nn —   | 1: Go from   | n NOT REFEI              | RENCED state    | to CONFIGURATION state.        |  |  |  |  |
|               |  | 0: Go fror   | n CONFIGUR               | ATION state to  | NOT REFERENCED state.          |  |  |  |  |
| Units         | xx —   | None.  |                          |                 |                                |  |  |  |  |
|               | nn —   | None.  |                          |                 |                                |  |  |  |  |
| Defaults      | <b>xx</b> Missing:   | Error B.   |                          |                 |                                |  |  |  |  |
|               | Out of range:  | Error B.   |                          |                 |                                |  |  |  |  |
|               | nn Missing:  | Error C.   |                          |                 |                                |  |  |  |  |
|               | Out of range:  | Error C.   |                          |                 |                                |  |  |  |  |
| Description   | PW1 changes the controller's state from NOT REFERENCED to CONFIGURATION.<br>In CONFIGURATION state, all parameter settings are saved in the controller's memory<br>upon exiting this state and remain available after switching off the controller. In<br>addition, some settings are only possible in CONFIGURATION state (e.g. set drive<br>voltage, set Backlash compensation, etc.). |  |                          |                 |                                |  |  |  |  |
|               | memory of the  | cks all stage parameters, and if they are acceptable, saves them in the flash<br>of the controller. After that, it changes the controller's state from<br>URATION to NOT REFERENCED. |                          |                 |                                |  |  |  |  |
|               | The execution of controller will   |  | •                        | -               | nds. During that time the      |  |  |  |  |
| Returns       | If the sign "?" i<br>CONFIGURAT  |  | ad of <b>nn</b> , this c | ommand return   | s whether we are or not in the |  |  |  |  |
| Errors        | A —  | Unknown  | message code             | or floating poi | nt controller address.         |  |  |  |  |
|               | В —  | Controller   | address not co           | orrect.         |                                |  |  |  |  |
|               | С —  | Parameter  | missing or ou            | t of range.     |                                |  |  |  |  |
|               | D —  | Execution  | not allowed.             |                 |                                |  |  |  |  |
|               | J —  | Execution  | not allowed in           | n DISABLE sta   | te.                            |  |  |  |  |
|               | К —  | Execution  | not allowed in           | n READY state   |                                |  |  |  |  |
|               | L —  | Execution  | not allowed in           | n HOMING sta    | te.                            |  |  |  |  |
|               | М —  | Execution  | not allowed in           | n MOVING sta    | te.                            |  |  |  |  |
| Rel. Commands | MM —   | Enter/Lea  | ve DISABLE               | state.          |                                |  |  |  |  |
| <b>F</b> l    | 10301  | Cl   | , 11    1 ,              | CONFICUE        |                                |  |  |  |  |

Example

1PW1 | Changes controller #1 to CONFIGURATION state.

NOTE

The PW command is limited to 100 writes. Unit failure due to excessive use of the PW command is not covered by the warranty.

The PW command is used to change the default configuration parameters that are stored in memory, and not working parameters that may be changed on the fly.

## **RS** — Reset controller

| Usage       | Ν           | ot Re   | ef.     | Config.       | Disable          | Ready           | Motion   |           |
|-------------|-------------|---------|---------|---------------|------------------|-----------------|--|-----------|
|             |             | •       |         | •             | •                | •               | •  |           |
| Syntax      | xxR         | S       |         |               |                  |                 |  |           |
| Parameters  |             |         |         |               |                  |                 |  |           |
| Description | <b>xx</b> [ | int]    |         | Controller    | address.         |                 |  |           |
| Range       | XX          |         |         | 1 to 31       |                  |                 |  |           |
| Units       | XX          |         |         | None.         |                  |                 |  |           |
| Defaults    | XX          | Miss    | sing:   | Error B.      |                  |                 |  |           |
|             | Out         | t of ra | inge:   | Error B.      |                  |                 |  |           |
| Description | The         | RS co   | omma    | nd issues a h | ardware reset of | of the controll | er, equivalent to a pow  | er cycle. |
|             | rese        | t the c | control | ler with the  | RS command,      | and then to cl  | ATION state, it is also<br>nange the controller's s<br>FIGURATION. |           |
| Errors      | А           |         | —       | Unknown       | message code     | or floating po  | int controller address.  |           |
|             | В           |         |         | Controller    | address not co   | rrect.          |  |           |
|             | D           |         |         | Execution     | not allowed.     |                 |  |           |
| Example     |             | 1R.     | S       | Reset cont    | roller #1.       |                 |  |           |

## **RS##**— Reset controller's address

| Usage         | Not Ref.      | Config.   | Disable          | Ready          | Motion  |  |  |
|---------------|---------------|---|------------------|----------------|---|--|--|
|               | 0             | 0   | 0                | 0              | 0   |  |  |
| Syntax        | xxRS## or RS  | \$##  |                  |                |   |  |  |
| Parameters    |               |   |                  |                |   |  |  |
| Description   | xx [int] —    | Controller  | address.         |                |   |  |  |
| Range         | xx —          | 0 to 31   |                  |                |   |  |  |
| Units         | xx —          | None.   |                  |                |   |  |  |
| Defaults      | xx Missing:   | Change to 0 (will forward this command to all controllers). |                  |                |   |  |  |
|               | Out of range: | Error B.  |                  |                |   |  |  |
| Description   |               |   |                  |                | This address needs to be 5 communication network. |  |  |
| Returns       |               |   |                  |                |   |  |  |
| Errors        | A —           | Unknown   | message code     | or floating po | int controller address.                           |  |  |
|               | В —           | Controller  | address not co   | orrect.        |   |  |  |
|               | D —           | Execution   | not allowed.     |                |   |  |  |
| Rel. Commands | SA —          | Set/Get co  | ontroller's RS-4 | 85 address.    |   |  |  |
| Example       | RS##          | Reset all d   | controllers' add | dresses to 1.  |   |  |  |

## SA — Set/Get controller's RS422 address

| Usage         | Not R   | ef.              | Config.       | Disable                  | Ready           | Motion                    |  |  |  |  |
|---------------|---|------------------|---------------|--------------------------|-----------------|---------------------------|--|--|--|--|
|               | -   |                  | 0             | _                        | _               | -                         |  |  |  |  |
| Syntax        | xxSAnn  | or <b>xxS</b>    | A?            |                          |                 |                           |  |  |  |  |
| Parameters    |   |                  |               |                          |                 |                           |  |  |  |  |
| Description   | xx [int]  | _                | Current co    | ntroller addres          | S.              |                           |  |  |  |  |
|               | nn [int]  | —                | New contr     | oller address (a         | a.k.a. RS422 a  | ddress).                  |  |  |  |  |
| Range         | XX  | —                | 1             | 1                        |                 |                           |  |  |  |  |
|               | nn  | _                | 1 to 31       |                          |                 |                           |  |  |  |  |
| Units         | XX  |                  | None.         |                          |                 |                           |  |  |  |  |
|               | nn  | —                | None.         |                          |                 |                           |  |  |  |  |
| Defaults      | xx Mis  | sing:            | Error B.      |                          |                 |                           |  |  |  |  |
|               | Out of ra   | ange:            | Error B.      |                          |                 |                           |  |  |  |  |
|               | nn Mis  | sing:            | Error C.      |                          |                 |                           |  |  |  |  |
|               | Out of ra   | ange:            | Error C.      |                          |                 |                           |  |  |  |  |
| Description   | The SA command sets the controller's RS422 address, also known as the axis number. This address needs to be different for each FC series when connected on a RS422 communication network. |                  |               |                          |                 |                           |  |  |  |  |
| Returns       | If the sign value.  | n " <b>?</b> " i | s used instea | d of <b>nn</b> , this co | mmand return    | ns the current programmed |  |  |  |  |
| Errors        | А   |                  | Unknown       | message code             | or floating poi | nt controller address.    |  |  |  |  |
|               | В   |                  | Controller    | address not co           | rrect.          |                           |  |  |  |  |
|               | С   | _                | Parameter     | missing or out           | of range.       |                           |  |  |  |  |
|               | D   | _                | Execution     | not allowed.             |                 |                           |  |  |  |  |
|               | Н   |                  | Execution     | not allowed in           | NOT REFER       | ENCED state.              |  |  |  |  |
|               | J   | _                | Execution     | not allowed in           | DISABLE sta     | ite.                      |  |  |  |  |
|               | Κ   |                  | Execution     | not allowed in           | READY state     | ).                        |  |  |  |  |
|               | L   |                  | Execution     | not allowed in           | HOMING sta      | te.                       |  |  |  |  |
|               | М   |                  | Execution     | not allowed in           | MOVING sta      | te.                       |  |  |  |  |
| Rel. Commands | RS##  | —                | Reset cont    | roller's address         | 5.              |                           |  |  |  |  |
| Example       | 1SA   | 3                | Set control   | ller's RS422 ad          | ddress to 3.    |                           |  |  |  |  |

| Usage         | Not Ref.  | Config.   | Disable             | Ready           | Motion  |  |  |  |  |  |
|---------------|---|---|---------------------|-----------------|---|--|--|--|--|--|
| Syntax        | xxSEnn, xxSI  | E? or SE  |                     | ·               |   |  |  |  |  |  |
| Parameters    | ,   |   |                     |                 |   |  |  |  |  |  |
| Description   | xx [int] —  | Controller  | Controller address. |                 |   |  |  |  |  |  |
|               | nn [float] —  | New targe   | et position.        |                 |   |  |  |  |  |  |
| Range         | xx —  | 0 to 31   | 0 to 31             |                 |   |  |  |  |  |  |
|               | nn —  | $\geq$ SL and   | ≤SR                 |                 |   |  |  |  |  |  |
| Units         | xx —  | None.   | None.               |                 |   |  |  |  |  |  |
|               | nn —  | Preset uni  | ts.                 |                 |   |  |  |  |  |  |
| Defaults      | xx Missing:   | Change to   | 0 (will forwar      | rd this comman  | nd to all controllers).   |  |  |  |  |  |
|               | Out of range:   | Error B.  |                     |                 |   |  |  |  |  |  |
|               | <b>nn</b> Missing:  | Error C.  |                     |                 |   |  |  |  |  |  |
|               | Out of range:   | Error C.  |                     |                 |   |  |  |  |  |  |
| Description   | The SE comma  | and allows sta  | arting a move       | on different co | ntrollers at the same time.                                       |  |  |  |  |  |
|               | the PA/PR con<br>an SE commar   | The command xxSEnn sets a new target position for the controller <b>nn</b> . But contrarily to the PA/PR commands, the move is not executed immediately, but only after receipt of an SE command without preceding controller number nor position value. When receiving the 2nd SE command, all controllers start moving to their target position.    |                     |                 |   |  |  |  |  |  |
|               | The xxSEnn command is only accepted in READY state, AND when the new target position is higher or equal to the negative software limit (SL), AND lower or equal to the positive software limit (SR). The controller always rounds the new target position to the closest micro-step position. |   |                     |                 |   |  |  |  |  |  |
|               | synchronized r<br>moves at the sa<br>time, but each   | mmand should not be confused with a synchronized move. With a<br>red move, all positioners start moving simultaneously AND complete their<br>he same time. The SE command starts a move on all controllers at the same<br>ach positioner moves with its individually defined velocity and acceleration.<br>https://www.acceleration.org/acceleration. |                     |                 |   |  |  |  |  |  |
| Returns       | -   |   |                     |                 | ns the target position value set<br>on set by the PA/PR commands. |  |  |  |  |  |
| Errors        | A —   | Unknown   | message code        | or floating po  | int controller address.   |  |  |  |  |  |
|               | В —   | Controller  | address not c       | orrect.         |   |  |  |  |  |  |
|               | C —   | Parameter   | missing or ou       | t of range.     |   |  |  |  |  |  |
|               | D —   | Execution   | not allowed.        |                 |   |  |  |  |  |  |
|               | н —   | Execution   | not allowed in      | n NOT REFEF     | RENCED state.   |  |  |  |  |  |
|               | I —   | Execution   | not allowed in      | n CONFIGUR      | ATION state.  |  |  |  |  |  |
|               | J —   | Execution   | not allowed in      | n DISABLE st    | ate.  |  |  |  |  |  |
|               | L —   | Execution   | not allowed in      | n HOMING sta    | ate.  |  |  |  |  |  |
|               | М —   |   |                     | n MOVING sta    | ate.  |  |  |  |  |  |
| Rel. Commands | PA/PR —   |   | olute / relative    |                 |   |  |  |  |  |  |
|               | TH —  | -   | oint position.      |                 |   |  |  |  |  |  |
|               | TP —  |   | nt position.        |                 |   |  |  |  |  |  |
| Example       | 1SE2.2  | -   |                     |                 | lute position 2.2 units.  |  |  |  |  |  |
|               | 2SE3.3  | -   |                     |                 | lute position 3.3 units.  |  |  |  |  |  |
|               | SE  | All contro  | llers start thei    | r programmed    | move, if any.   |  |  |  |  |  |

# SE — Configure/Execute simultaneous started move

## SL — Set/Get negative software limit

| Usage         | Not Ref.   | Config.               | Disable                  | Ready          | Motion  |  |  |  |  |  |
|---------------|--|-----------------------|--------------------------|----------------|---|--|--|--|--|--|
| -             | _  | 0                     |                          |                | _   |  |  |  |  |  |
| Syntax        | xxSLnn or xxS  | SL?                   |                          |                |   |  |  |  |  |  |
| Parameters    | <b>F 1</b>   | <b>G</b> 11           |                          |                |   |  |  |  |  |  |
| Description   | $\mathbf{x}\mathbf{x}$ [int] —   | Controller            |                          |                |   |  |  |  |  |  |
| D             | nn [float] —   | •                     | oftware limit.           |                |   |  |  |  |  |  |
| Range         | xx —   | 1 to 31               | 1 < 0                    |                |   |  |  |  |  |  |
| Unite         | nn —<br>xx —   | $> -10^{12}$ and      | $1 \ge 0$                |                |   |  |  |  |  |  |
| Units         |  | None.<br>Preset units |                          |                |   |  |  |  |  |  |
| Defaults      | nn —<br>xx Missing:  | Error B.              | ).                       |                |   |  |  |  |  |  |
| Defaults      | Out of range:  | Error B.              |                          |                |   |  |  |  |  |  |
|               | nn Missing:  | Error C.              |                          |                |   |  |  |  |  |  |
|               | Out of range:  | Error C.              |                          |                |   |  |  |  |  |  |
| Description   | In CONFIGURATION state, this command sets the negative software limit which can<br>then be saved in the controller's non-volatile memory using the PW command. It is also<br>the default value that will be used unless a different value is set in DISABLE or<br>READY state. |                       |                          |                |   |  |  |  |  |  |
|               | In DISABLE or READY state, this command allows setting a new working parameter<br>for the negative software limit. It must be lower than or equal to the set-point position.<br>This value is not saved in the controller's memory and will be lost after reboot.              |                       |                          |                |   |  |  |  |  |  |
|               | is not possible  | to disable soft       | ware limits. Fo          | or an almost i | f a positioner. For FC series, it<br>nfinite motion, for instance<br>th is -999999930400. |  |  |  |  |  |
| Returns       | If the sign "?" i value.   | is used instead       | l of <b>nn</b> , this co | mmand retur    | ns the current programmed   |  |  |  |  |  |
| Errors        | A —  | Unknown r             | nessage code             | or floating po | int controller address.   |  |  |  |  |  |
|               | В —  | Controller            | address not co           | rrect.         |   |  |  |  |  |  |
|               | С —  | Parameter             | missing or out           | of range.      |   |  |  |  |  |  |
|               | D —  | Execution             | not allowed.             |                |   |  |  |  |  |  |
|               | н —  | Execution             | not allowed in           | NOT REFER      | RENCED state.   |  |  |  |  |  |
|               | L —  | Execution             | not allowed in           | HOMING sta     | ate.  |  |  |  |  |  |
|               | М —  |                       | not allowed in           |                | ate.  |  |  |  |  |  |
| Rel. Commands | SR —   | Set positive          | e software limi          | t.             |   |  |  |  |  |  |
| Example       | 1SL-100  | Set control           | ler #1 negative          | e software lim | it to –100 units.   |  |  |  |  |  |

#### **NOTE** For FCR100, the maximum allowed values for software limits are $\pm 2 \ge 10^{14}$ .

## SR — Set/Get positive software limit

| Usage         | Not Ref.   | Config.           | Disable                  | Ready           | Motion   |  |  |  |  |  |  |  |  |
|---------------|--|-------------------|--------------------------|-----------------|--|--|--|--|--|--|--|--|--|
|               | _  | 0                 |                          |                 | _  |  |  |  |  |  |  |  |  |
| Syntax        | xxSRnn or xxS  | R?                |                          |                 |  |  |  |  |  |  |  |  |  |
| Parameters    |  |                   |                          |                 |  |  |  |  |  |  |  |  |  |
| Description   | <b>xx</b> [int] —  | Controller        |                          |                 |  |  |  |  |  |  |  |  |  |
|               | nn [float] —   |                   | oftware limit.           |                 |  |  |  |  |  |  |  |  |  |
| Range         | xx —   | 1 to 31           |                          |                 |  |  |  |  |  |  |  |  |  |
|               | nn —   | $\geq 0$ and <    | <b>10</b> <sup>12</sup>  |                 |  |  |  |  |  |  |  |  |  |
| Units         | xx —   | None.             |                          |                 |  |  |  |  |  |  |  |  |  |
|               | nn —   | Preset unit       | S.                       |                 |  |  |  |  |  |  |  |  |  |
| Defaults      | xx Missing:  | Error B.          |                          |                 |  |  |  |  |  |  |  |  |  |
|               | Out of range:  | Error B.          |                          |                 |  |  |  |  |  |  |  |  |  |
|               | U  | Missing: Error C. |                          |                 |  |  |  |  |  |  |  |  |  |
| Description   | Out of range:  | Error C.          | 41                       | 1               | (  |  |  |  |  |  |  |  |  |
| Description   | In CONFIGURATION state, this command sets the positive software limit which can<br>than be saved in the controller's non-volatile memory using the PW command. It is also<br>the default value that will be used unless a different value is set in DISABLE or<br>READY state. |                   |                          |                 |  |  |  |  |  |  |  |  |  |
|               | In DISABLE or READY state, this command allows setting a new working parameter<br>for the positive software limit. It must be greater or equal to the set-point position. This<br>value is not saved in the controller's memory and will be lost after reboot.                 |                   |                          |                 |  |  |  |  |  |  |  |  |  |
|               | is not possible  | o disable sof     | tware limits. F          | or an almost i  | f a positioner. For FC series, it<br>nfinite motion, for instance<br>ch is 999999930400. |  |  |  |  |  |  |  |  |
| Returns       | If the sign "?" i value.   | s used instea     | d of <b>nn</b> , this co | mmand return    | ns the current programmed  |  |  |  |  |  |  |  |  |
| Errors        | A —  | Unknown           | message code             | or floating pol | int controller address.  |  |  |  |  |  |  |  |  |
|               | В —  | Controller        | address not co           | rrect.          |  |  |  |  |  |  |  |  |  |
|               | С —  | Parameter         | missing or out           | of range.       |  |  |  |  |  |  |  |  |  |
|               | D —  | Execution         | not allowed.             |                 |  |  |  |  |  |  |  |  |  |
|               | н —  | Execution         | not allowed in           | NOT REFER       | ENCED state.   |  |  |  |  |  |  |  |  |
|               | L —  | Execution         | not allowed in           | HOMING sta      | ate.   |  |  |  |  |  |  |  |  |
|               | М —  | Execution         | not allowed in           | MOVING sta      | ate.   |  |  |  |  |  |  |  |  |
| Rel. Commands | SL —   | Set negativ       | ve software lim          | iit.            |  |  |  |  |  |  |  |  |  |
| Example       | 1SR100   | Set control       | ller #1 positive         | software pos    | itive to 100 units.  |  |  |  |  |  |  |  |  |

#### **NOTE** For FCR100, the maximum allowed values for software limits are ±2 x 10<sup>14</sup>.

# ST — Stop motion

| Usage       | Not Ref.          | Config.  | Disable   | Ready           | Motion  |  |  |  |  |  |  |  |  |  |
|-------------|-------------------|--|---|-----------------|---|--|--|--|--|--|--|--|--|--|
|             | -                 | _  | _   | _               | •   |  |  |  |  |  |  |  |  |  |
| Syntax      | [xx]ST            |  |   |                 |   |  |  |  |  |  |  |  |  |  |
| Parameters  |                   |  |   |                 |   |  |  |  |  |  |  |  |  |  |
| Description | <b>xx</b> [int] — | Controller a   | address.  |                 |   |  |  |  |  |  |  |  |  |  |
| Range       | xx —              | 0 to 31  |   |                 |   |  |  |  |  |  |  |  |  |  |
| Units       | xx —              | None.  |   |                 |   |  |  |  |  |  |  |  |  |  |
| Defaults    | xx Missing:       | Change to (  | Change to 0 (will forward this command to all controllers). |                 |   |  |  |  |  |  |  |  |  |  |
|             | Out of range:     | Error B.   |   |                 |   |  |  |  |  |  |  |  |  |  |
| Description |                   | The ST command is a safety feature. It stops a move in progress by decelerating the positioner immediately with the acceleration defined by the AC command until it stops. |   |                 |   |  |  |  |  |  |  |  |  |  |
|             |                   | he ST comma  | -   |                 | stops a move in progress on ontroller address stops the |  |  |  |  |  |  |  |  |  |
| Errors      | А —               | Unknown r  | nessage code o  | or floating poi | nt controller address.                                  |  |  |  |  |  |  |  |  |  |
|             | В —               | Controller a   | address not con   | rrect.          |   |  |  |  |  |  |  |  |  |  |
|             | D —               | Execution 1  | not allowed.  |                 |   |  |  |  |  |  |  |  |  |  |
|             | н —               | Execution 1  | not allowed in  | NOT REFER       | ENCED state.  |  |  |  |  |  |  |  |  |  |
|             | I —               | Execution 1  | not allowed in  | CONFIGURA       | ATION state.  |  |  |  |  |  |  |  |  |  |
|             | J                 | Execution 1  | not allowed in  | DISABLE sta     | ite.  |  |  |  |  |  |  |  |  |  |
|             | К —               | Execution 1  | not allowed in  | READY state     |   |  |  |  |  |  |  |  |  |  |
| Example     | ST                | Stop moves   | on all control  | lers.           |   |  |  |  |  |  |  |  |  |  |

## TB — Get command error string

| Usage         | Not Ref.          | Config. Disable Ready Motion  |   |  |  |  |  |  |  |  |  |  |
|---------------|-------------------|---|---|--|--|--|--|--|--|--|--|--|
|               | •                 | • • • •   |   |  |  |  |  |  |  |  |  |  |
| Syntax        | xxTBnn            |   |   |  |  |  |  |  |  |  |  |  |
| Parameters    |                   |   |   |  |  |  |  |  |  |  |  |  |
| Description   | <b>xx</b> [int] — | Controller address.   |   |  |  |  |  |  |  |  |  |  |
| Range         | xx —              | 1 to 31   |   |  |  |  |  |  |  |  |  |  |
|               | nn [char] —       | Error code (refer to TE command).   |   |  |  |  |  |  |  |  |  |  |
| Units         | xx —              | None.   |   |  |  |  |  |  |  |  |  |  |
| Defaults      | xx Missing:       | Error B.  |   |  |  |  |  |  |  |  |  |  |
|               | Out of range:     | Error B.  |   |  |  |  |  |  |  |  |  |  |
|               | nn Missing:       | Returns explanation of current error as a literal string.   |   |  |  |  |  |  |  |  |  |  |
|               | Out of range:     | Error C.  |   |  |  |  |  |  |  |  |  |  |
| Description   |                   | nd returns a literal character string that explains the meaning of the error<br>command for complete list). | ſ |  |  |  |  |  |  |  |  |  |
| Errors        | A —               | Unknown message code or floating point controller address.  |   |  |  |  |  |  |  |  |  |  |
|               | В —               | Controller address not correct.   |   |  |  |  |  |  |  |  |  |  |
|               | с —               | Parameter missing or out of range.  |   |  |  |  |  |  |  |  |  |  |
|               | D —               | Execution not allowed.  |   |  |  |  |  |  |  |  |  |  |
| Rel. Commands | ТЕ —              | Get last command error.   |   |  |  |  |  |  |  |  |  |  |
| Example       | 1TB@              | Get explanation to error code @.  |   |  |  |  |  |  |  |  |  |  |

*ITB@* No error | Controller returns: @ = means no error.

## TE — Get last command error

| Usage         | Not Ref.                                      |  | Config.      | Disable          | Ready           | Ready Motion        |     |  |  |  |  |  |  |  |
|---------------|---|--|--------------|------------------|-----------------|---------------------|-----|--|--|--|--|--|--|--|
|               | •   |  | •            | •                | ٠               | •                   |     |  |  |  |  |  |  |  |
| Syntax        | xxTE  |  |              |                  |                 |                     |     |  |  |  |  |  |  |  |
| Parameters    |   |  |              |                  |                 |                     |     |  |  |  |  |  |  |  |
| Description   | xx [int]                                      |  | Controller a | address.         |                 |                     |     |  |  |  |  |  |  |  |
| Range         | XX  |  | 1 to 31      |                  |                 |                     |     |  |  |  |  |  |  |  |
| Units         | XX  |  | None.        |                  |                 |                     |     |  |  |  |  |  |  |  |
| Defaults      | xx Mis  | ssing:   | Error B.     |                  |                 |                     |     |  |  |  |  |  |  |  |
|               | Out of r                                      | ange:  | Error B.     |                  |                 |                     |     |  |  |  |  |  |  |  |
| Description   | executab<br>After the<br>command<br>generated | The TE command returns the currently recorded error. When a command is not executable or fails, an error is recorded. This error can be read with the TE command. After the execution of a TE command, the error buffer is erased and another TE command will return @, which means "No error". When a new command error is generated before the previous command error is read, the new command's error will overwrite the currently memorized error. |              |                  |                 |                     |     |  |  |  |  |  |  |  |
|               |   | or a safe program flow it is recommended to always query the command error after<br>ach command execution.   |              |                  |                 |                     |     |  |  |  |  |  |  |  |
| Errors        | А   |  | Unknown r    | nessage code     | or floating poi | nt controller addre | SS. |  |  |  |  |  |  |  |
|               | В   |  | Controller a | address not co   | rrect.          |                     |     |  |  |  |  |  |  |  |
|               | D   |  | Execution r  | not allowed.     |                 |                     |     |  |  |  |  |  |  |  |
| Rel. Commands | ТВ  | —  | Get comma    | and error string | 5.              |                     |     |  |  |  |  |  |  |  |
|               |   |  |              |                  |                 |                     |     |  |  |  |  |  |  |  |
| Example       | 1T  | Έ  |              | or memorized     |                 |                     |     |  |  |  |  |  |  |  |
|               |   |  | Controller   | returns: 1TE@    | i), means no ei | rror.               |     |  |  |  |  |  |  |  |
|               | List of er                                    | rors and   | d correspond | ing strings (se  | e TB comman     | ıd):                |     |  |  |  |  |  |  |  |
|               | @   |  | No error.    |                  |                 |                     |     |  |  |  |  |  |  |  |
|               | А   |  | Unknown r    | nessage code     | or floating poi | nt controller addre | SS. |  |  |  |  |  |  |  |
|               | В   |  | Controller a | address not co   | rrect.          |                     |     |  |  |  |  |  |  |  |
|               | С   |  | Parameter 1  | missing or out   | of range.       |                     |     |  |  |  |  |  |  |  |
|               | D   |  | Command      | not allowed.     |                 |                     |     |  |  |  |  |  |  |  |
|               | Е   |  | Home sequ    | ence already s   | tarted.         |                     |     |  |  |  |  |  |  |  |
|               | G   |  | Displaceme   | ent out of limit | ts.             |                     |     |  |  |  |  |  |  |  |
|               | Н   |  | Command      | not allowed in   | NOT REFER       | ENCED state.        |     |  |  |  |  |  |  |  |
|               | Ι   |  | Command      | not allowed in   | CONFIGURA       | ATION state.        |     |  |  |  |  |  |  |  |
|               | J   |  |              | not allowed in   |                 |                     |     |  |  |  |  |  |  |  |
|               | K   |  | Command      | not allowed in   | READY state     | 2.                  |     |  |  |  |  |  |  |  |
|               | L   |  | Command      | not allowed in   | HOMING sta      | ite.                |     |  |  |  |  |  |  |  |
|               | М   | —  |              | not allowed in   |                 | ite.                |     |  |  |  |  |  |  |  |
|               | Ν   | —  | -            | sition out of sc |                 |                     |     |  |  |  |  |  |  |  |
|               | S   | —  |              | ation Time Ou    |                 |                     |     |  |  |  |  |  |  |  |
|               | U   | —  |              | g EEPROM a       |                 |                     |     |  |  |  |  |  |  |  |
|               | V   |  | Error durin  | g command ex     | ecution.        |                     |     |  |  |  |  |  |  |  |

# TH — Get set-point position

| Usage         | Not Ref.          | Config.                        | Disable                           | Ready                       | Motion   |  |  |  |  |  |  |
|---------------|-------------------|--------------------------------|-----------------------------------|-----------------------------|--|--|--|--|--|--|--|
|               | •                 | •                              | •                                 | ٠                           | •  |  |  |  |  |  |  |
| Syntax        | xxTH              |                                |                                   |                             |  |  |  |  |  |  |  |
| Parameters    |                   |                                |                                   |                             |  |  |  |  |  |  |  |
| Description   | <b>xx</b> [int] — | Controller                     | address.                          |                             |  |  |  |  |  |  |  |
| Range         | xx —              | 1 to 31                        |                                   |                             |  |  |  |  |  |  |  |
| Units         | xx —              | None.                          |                                   |                             |  |  |  |  |  |  |  |
| Defaults      | xx Missing:       | Error B.                       |                                   |                             |  |  |  |  |  |  |  |
|               | Out of range:     | Out of range: Error B.         |                                   |                             |  |  |  |  |  |  |  |
| Description   | position where    | the positione<br>ing to the ca | er should be. In lculation of the | MOVING sta<br>motion profil | eoretical position. This is the<br>tte, the set-point position<br>er. In READY state, the set- |  |  |  |  |  |  |
| Errors        | A —               | Unknown                        | message code                      | or floating po              | int controller address.  |  |  |  |  |  |  |
|               | В —               | Controller                     | address not co                    | orrect.                     |  |  |  |  |  |  |  |
|               | D —               | Execution                      | not allowed.                      |                             |  |  |  |  |  |  |  |
| Rel. Commands | ТР —              | Get currer                     | nt position.                      |                             |  |  |  |  |  |  |  |
|               |                   |                                |                                   |                             |  |  |  |  |  |  |  |
| Example       | 1TH               | Get set-po                     | oint position of                  | controller #1.              |  |  |  |  |  |  |  |
|               | 1 <i>TH0</i>      | Controller                     | r returns: set-p                  | ooint position              | = 0 units.   |  |  |  |  |  |  |

# **TP**—**Get current position**

| Usage         | Not Ref.  | Config.  | Disable                             | Ready            | Motion                 |  |  |  |  |  |  |  |
|---------------|---|--|-------------------------------------|------------------|------------------------|--|--|--|--|--|--|--|
|               | •   | •  | •                                   | •                | •                      |  |  |  |  |  |  |  |
| Syntax        | xxTP  |  |                                     |                  |                        |  |  |  |  |  |  |  |
| Parameters    |   |  |                                     |                  |                        |  |  |  |  |  |  |  |
| Description   | <b>xx</b> [int] —   | Controller   | address.                            |                  |                        |  |  |  |  |  |  |  |
| Range         | xx —  | 1 to 31  |                                     |                  |                        |  |  |  |  |  |  |  |
| Units         | xx —  | None.  |                                     |                  |                        |  |  |  |  |  |  |  |
| Defaults      | <b>xx</b> Missing:  | Error B.   |                                     |                  |                        |  |  |  |  |  |  |  |
|               | Out of range:   | Error B.   |                                     |                  |                        |  |  |  |  |  |  |  |
| Description   | The TP command returns the value of the current position. This is the position where the positioner actually is. In MOVING state, this value always changes. In READY state, this value should be equal or very close to the set-point and target position. |  |                                     |                  |                        |  |  |  |  |  |  |  |
|               | Together with t has completed.  | Together with the TS command, the TP command helps evaluating whether a motion |                                     |                  |                        |  |  |  |  |  |  |  |
| Errors        | A —   | Unknown  | message code                        | or floating poi  | nt controller address. |  |  |  |  |  |  |  |
|               | В —   | Controller   | address not co                      | rrect.           |                        |  |  |  |  |  |  |  |
|               | D —   | Execution  | not allowed                         |                  |                        |  |  |  |  |  |  |  |
| Rel. Commands | TH —  | Get set-po   | int position.                       |                  |                        |  |  |  |  |  |  |  |
|               | TS —  | Get positio  | oner error and c                    | controller state | 2.                     |  |  |  |  |  |  |  |
| Example       | 1TP  <br>1TP0   |  | nt position of co<br>returns: actua |                  | ) units.               |  |  |  |  |  |  |  |

## TS — Get positioner error and controller state

| Usage       | Not Ref.  | Config.        | Disable          | Ready          | Motion                |    |  |  |  |  |
|-------------|---|----------------|------------------|----------------|-----------------------|----|--|--|--|--|
|             | •   | •              | •                | •              | •                     |    |  |  |  |  |
| Syntax      | xxTS  |                |                  |                |                       |    |  |  |  |  |
| Parameters  |   |                |                  |                |                       |    |  |  |  |  |
| Description | xx [int] —  | Controller     | address.         |                |                       |    |  |  |  |  |
| Range       | xx —  | 1 to 31        |                  |                |                       |    |  |  |  |  |
| Units       | xx —  | None.          |                  |                |                       |    |  |  |  |  |
|             | nn —  | None.          |                  |                |                       |    |  |  |  |  |
| Defaults    | xx Missing:   | Error B.       |                  |                |                       |    |  |  |  |  |
|             | Out of range:   | Error B.       |                  |                |                       |    |  |  |  |  |
| Description | The TS comma  | and returns th | ne positioner er | ror and the cu | rrent controller stat | e. |  |  |  |  |
| Returns     | The TS command returns six characters (1TSabcdef). The first 4 characters (abcd) represent the positioner error as hexadecimal number. The last two characters (ef) represent the controller state as hexadecimal number. |                |                  |                |                       |    |  |  |  |  |
|             | <u>Error code (al</u>   | ocd): Conver   | rt each hexadec  | imal to a bina | ry:                   |    |  |  |  |  |

| F    | Е    | D    | С    | В    | Α    | 9    | 8    | 7    | 6    | 5    | 4    | 3    | 2    | 1    | 0    |
|------|------|------|------|------|------|------|------|------|------|------|------|------|------|------|------|
| 1111 | 1110 | 1101 | 1100 | 1011 | 1010 | 1001 | 1000 | 0111 | 0110 | 0101 | 0100 | 0011 | 0010 | 0001 | 0000 |
|      |      |      | Е    |      |      |      |      |      |      |      |      |      |      |      |      |

each bit represents one possible error (exception made of bit C1):

|          | A        | 4        |          |                    | B C D        |          |          |                         |                 |          |                              |                   |          |                     |                     |
|----------|----------|----------|----------|--------------------|--------------|----------|----------|-------------------------|-----------------|----------|------------------------------|-------------------|----------|---------------------|---------------------|
| 1        | 1        | 1        | 1        | 1                  | 1            | 1        | 1        | 1                       | 1               | 1        | 1                            | 1                 | 1        | 1                   | 1                   |
| Not used | Not used | Not used | Not used | Driver overheating | Driver fault | Not used | Not used | No parameters in memory | Homing time out | Not used | Newport reserved (MZ status) | RMS current limit | Not used | Positive end of run | Negative end of run |

#### NOTE

Bit C1 (MZ status) is not an error. It is reserved for Newport technicians to diagnose the mechanical zero sensor status during customer support and servicing.

Examples:

- Error map 0000 = No errors
- Error map 0002 = Positive end of run
- Error map 0048 = Homing time out, RMS current limit

48

#### Controller states (ef):

- **0A**: NOT REFERENCED from RESET.
- **0B**: NOT REFERENCED from HOMING.
- **0C**: NOT REFERENCED from CONFIGURATION.
- **0D**: NOT REFERENCED from DISABLE.
- **0E**: NOT REFERENCED from READY.
- **0F**: NOT REFERENCED from MOVING.
- **10**: NOT REFERENCED NO PARAMETERS IN MEMORY.
- 14: CONFIGURATION.
- **1E**: HOMING.
- **28**: MOVING.
- **32**: READY from HOMING.
- **33**: READY from MOVING.
- **34**: READY from DISABLE.
- **3C**: DISABLE from READY.
- **3D**: DISABLE from MOVING.

#### NOTE

The positioner error gets updated periodically, approx. every 1 ms.

The TS command reads the positioner error and clears it at the same time (same as what the command TE does with command errors). So when launching the TS command, it is important to process the TS feedback accordingly.

| A —       | Unknown message code or floating point controller address.            |
|-----------|---|
| В —       | Controller address not correct.                                       |
| ТЕ —      | Get last command error.   |
|           |   |
| 1TS       | Get error and state of controller #1.                                 |
| 1TS00000A | Controller returns: no errors and state is NOT REFERENCED from reset. |
|           | B —<br>TE —<br>1TS  |

## VA — Set/Get velocity

| Usage         | Not Ref.  | Config.   | Disable        | Ready           | Motion  |           |  |  |  |  |  |  |  |  |
|---------------|---|---|----------------|-----------------|---|-----------|--|--|--|--|--|--|--|--|
|               | -   | 0   |                |                 | -   |           |  |  |  |  |  |  |  |  |
| Syntax        | xxVAnn or xx                                    | xVA?  |                |                 |   |           |  |  |  |  |  |  |  |  |
| Parameters    |   |   |                |                 |   |           |  |  |  |  |  |  |  |  |
| Description   | <b>xx</b> [int] —                               | Controller  | address.       |                 |   |           |  |  |  |  |  |  |  |  |
|               | nn [float] —                                    | Velocity v  | value.         |                 |   |           |  |  |  |  |  |  |  |  |
| Range         | xx —  | 1 to 31   |                |                 |   |           |  |  |  |  |  |  |  |  |
|               | nn —  | $> 10^{-6}$ and   | $d < 10^{12}$  |                 |   |           |  |  |  |  |  |  |  |  |
| Units         | xx —  | None.   |                |                 |   |           |  |  |  |  |  |  |  |  |
|               | nn —  | Preset uni  | ts/s.          |                 |   |           |  |  |  |  |  |  |  |  |
| Defaults      | xx Missing:                                     |   |                |                 |   |           |  |  |  |  |  |  |  |  |
|               | Out of range:                                   |   |                |                 |   |           |  |  |  |  |  |  |  |  |
|               | <b>nn</b> Missing:                              |   | Error C.       |                 |   |           |  |  |  |  |  |  |  |  |
|               | Out of range:                                   |   |                |                 |   |           |  |  |  |  |  |  |  |  |
| Description   | value which c<br>command. Th<br>system. It is a | In CONFIGURATION state, this command sets the maximum (i.e. cruise) velocity value which can then be saved in the controller's non-volatile memory using the PW command. This should be the maximum velocity that can be applied to the mechanical system. It is also the default velocity that will be used for all moves unless a lower value is set in DISABLE or READY state. |                |                 |   |           |  |  |  |  |  |  |  |  |
|               | moves. Its val                                  | ue can be up t  | o the programm | ned value set   | elocity used for all subse<br>in the CONFIGURATIC<br>and will be lost after rel | -<br>N    |  |  |  |  |  |  |  |  |
| Returns       | -   |   |                |                 | ns the current value for DISABLE/READY).  | the state |  |  |  |  |  |  |  |  |
| Errors        | А —   | Unknown   | message code   | or floating po  | int controller address.   |           |  |  |  |  |  |  |  |  |
|               | В —   | Controller  | address not co | rrect.          |   |           |  |  |  |  |  |  |  |  |
|               | C —   | Parameter   | missing or out | of range.       |   |           |  |  |  |  |  |  |  |  |
|               | D —   | Execution   | not allowed.   |                 |   |           |  |  |  |  |  |  |  |  |
|               | Н —   | Execution   | not allowed in | NOT REFER       | RENCED state.   |           |  |  |  |  |  |  |  |  |
|               | L —   | Execution   | not allowed in | HOMING sta      | ate.  |           |  |  |  |  |  |  |  |  |
|               | М —   | Execution   | not allowed in | MOVING sta      | ate.  |           |  |  |  |  |  |  |  |  |
| Rel. Commands | AC —  | Set/Get ac  | celeration.    |                 |   |           |  |  |  |  |  |  |  |  |
|               | JR —  | Set/Get je  | rk time.       |                 |   |           |  |  |  |  |  |  |  |  |
| Example       | 1VA50   | Set contro  | ller #1maximu  | m velocity to : | 50 units/s.   |           |  |  |  |  |  |  |  |  |

## **VE** — Get controller revision information

| Usage  | Not Ref.   | Config.    | Disable          | Ready           | Motion                  |
|--|--|------------|------------------|-----------------|-------------------------|
|  | •  | •          | •                | •               | •                       |
| Syntax   | xxVE   |            |                  |                 |                         |
| Parameters   |  |            |                  |                 |                         |
| Description  | xx [int] —   | Controller | address.         |                 |                         |
|  | nn [string] —  | Action.    |                  |                 |                         |
| Range  | xx —   | 1 to 31    |                  |                 |                         |
| Units  | xx —   | None.      |                  |                 |                         |
| Defaults   | xx Missing:  | Error B.   |                  |                 |                         |
|  | Out of range:  | Error B.   |                  |                 |                         |
| Description  | This command returns the controller's firmware revision information. |            |                  |                 |                         |
| Errors   | A —  | Unknown    | message code     | or floating poi | int controller address. |
|  | В —  | Controller | address not co   | orrect.         |                         |
|  |  |            |                  |                 |                         |
| Example  | 1VE  | Get contro | oller #1 revisio | n information.  |                         |
| <i>IVE FC family controller 2.0.0   Controller returns revision number</i> |  |            |                  |                 |                         |

# **ZT**—**Get all configuration parameters**

| Usage                   | Not Re   | f.   | Config.        | Disable           | Ready          | Motion                 |
|-------------------------|--|------|----------------|-------------------|----------------|------------------------|
|                         | •  |      | •              | ٠                 | •              | •                      |
| Syntax                  | xxZT   |      |                |                   |                |                        |
| Parameters              |  |      |                |                   |                |                        |
| Description             | xx [int]   |      | Controller     | address.          |                |                        |
| Range                   | XX   |      | 1 to 31        |                   |                |                        |
| Units                   | XX   | —    | None.          |                   |                |                        |
| Defaults                | xx Miss  | ing: | Error B.       |                   |                |                        |
|                         | Out of rai   | nge: | Error B.       |                   |                |                        |
| Description             | The ZT co  | mmar | nd returns the | e list of all cur | rent configura | tion parameters.       |
|                         | The ZT command allows a quick review of all current stage parameter and simplifies<br>the configuration of Newport stages, for instance by copying all the returned values into<br>a configuration file which can be later fed back to the stage by simply pasting its<br>contents in the terminal emulator when the stage needs to be quickly reconfigured. |      |                |                   |                |                        |
| Errors                  | А  |      | Unknown i      | message code      | or floating po | int controller address |
|                         | В  |      | Controller     | address not co    | rrect          |                        |
| -                       | 1ZT<br>1PW1<br>320.000000<br>3A0.000000  | )    | Get contro     | ller #1 configu   | ration data.   |                        |
| 15110.000000            |  |      |                |                   |                |                        |
| <br>1VA80.000000        |  |      |                |                   |                |                        |
| 1 V A80.000000<br>1 PW0 |  |      |                |                   |                |                        |
|                         | 11 000   | ,    |                |                   |                |                        |

#### 5.0 Maintenance

#### 5.1 Maintenance

The FC series stages require no particular maintenance and there are no user-serviceable parts or user adjustments to be made. However, as with other precision mechanical stages, care must be taken for handling, operation and storage.



#### CAUTION

FCR100 stages must be used or stocked in a clean environment to avoid dust, humidity, solvents or other substances.

#### RECOMMENDATION

It is recommended to return your stage to Newport's After Sales Service after every 18 months of use for lubrication and inspection.

If your FC stage is mounted on a workstation and cannot be easily removed, please contact Newport's After Sales Service for further instructions.

#### 5.2 Repair

#### CAUTION



Never attempt to disassemble any part of the stage unless it is described in this manual.

Disassembly of components, unless instructed by Newport, may lead to failure or malfunction of the stage.

If you observe any malfunction in your stage, please contact us immediately to arrange a repair service.



#### CAUTION

Any attempt to disassemble or repair the stage without authorization will void your warranty.

#### 5.3 Troubleshooting

A list of the most common problems and their corrective actions is provided in the table below. Use this as a reference but remember that problems may be related to other operator errors and may be resolved by other simple solutions.

| Problem (Error Message)   | Cause  | Corrective Actions   |
|---|--|--|
| Please verify the stage is powered,<br>then relaunch the user interface | Power cord not plugged in.   | Plug the power cord in the appropriate<br>outlet. Verify the 3-pin connector is<br>seated properly.  |
|   | Power supply cable was connected to outlet<br>before the USB cable was connected to PC.              | The power supply cable must remain<br>fully disconnected from the outlet when<br>the USB cable is connected to the PC.<br>Unplug both the USB cable and the<br>power supply cable. Then, make the USB<br>connection first. |
|   | Bad connection   | Check the integrity of cables and make sure each connector is fully secured.   |
| Access to com port is denied.   | Com port of the PC may be already used by another program.   | Make sure to terminate all other programs (ie. LabVIEW driver) before launching the GUI.   |
| Applet launching unsuccessful.<br>Access to the log file denied.        | When you are not the Administrator of the PC, Window 7 disables writing in the Program Files folder. | Obtain the full Admin right in the PC. Or<br>simply copy the "Motion Control" folder<br>from "Program Files" to "My<br>Documents" folder.  |

## **Service Form**

#### Your Local Representative

| Tel.: |  |
|-------|--|
| Fax:_ |  |

| Iffease abaus prior to rotion of Teored         Address:       Date:         Company:       Phone Number:         P O. Number:       Fax Number:         Item(s) Being Returned:       Serial #:         Description:       Reasons of return of goods (please list any specific problems): | Name:        | Return authorization #:                 |
|---|--------------|---|
| Address:  |              | (Please obtain prior to return of item) |
| Country:       Phone Number:         P.O. Number:       Fax Number:         Item(s) Being Returned:       Serial #:         Model#:       Serial #:   |              | Date:                                   |
| P.O. Number:       Fax Number:         Item(s) Being Returned:       Serial #:         Model#:       Serial #:         Description:   |              |   |
| Item(s) Being Returned:   |              |   |
| Model#:          Serial #:            Description:  |              |   |
| Description:  |              |   |
|   |              |   |
|   | Description: |   |
|   |              |   |
|   |              |   |
|   |              |   |
|   |              |   |
|   |              |   |
|   |              |   |
|   |              |   |
|   |              |   |
|   |              |   |
|   |              |   |
|   |              |   |
|   |              |   |
|   |              |   |
|   |              |   |
|   |              |   |
|   |              |   |
|   |              |   |
|   |              |   |
|   |              |   |
|   |              |   |
|   |              |   |
|   |              |   |
|   |              |   |
|   |              |   |
|   |              |   |
|   |              |   |
|   |              |   |
|   |              |   |
|   |              |   |
|   |              |   |
|   |              |   |

# 

Visit Newport Online at: www.newport.com

#### North America & Asia

Newport Corporation 1791 Deere Ave. Irvine, CA 92606, USA

Sales Tel.: (800) 222-6440 e-mail: sales@newport.com

**Technical Support** Tel.: (800) 222-6440 e-mail: tech@newport.com

Service, RMAs & Returns Tel.: (800) 222-6440 e-mail: service@newport.com

#### Europe

MICRO-CONTROLE Spectra-Physics S.A.S 9, rue du Bois Sauvage 91055 Évry CEDEX France

#### Sales

Tel.: +33 (0)1.60.91.68.68 e-mail: france@newport.com

Technical Support e-mail: tech europe@newport.com

Service & Returns Tel.: +33 (0)2.38.40.51.55

